Cyngor Abertawe Swansea Council

City and County of Swansea

Notice of Meeting

You are invited to attend a Meeting of the

Scrutiny Performance Panel – Service Improvement & Finance

At: Committee Room 5 - Guildhall, Swansea

On: Tuesday, 14 August 2018

Time: 10.00 am

Convenor: Councillor Chris Holley OBE

Membership:

Councillors: P Downing, P R Hood-Williams, L James, M H Jones, P K Jones,

J W Jones, I E Mann, B J Rowlands and D W W Thomas

Agenda

Page No.

- 1 Apologies for Absence.
- 2 Disclosure of Personal and Prejudicial Interests.

www.swansea.gov.uk/disclosuresofinterests

3 Minutes. 1 - 27

To approve & sign the Notes of the previous meeting(s) as a correct record.

- 4 Public Questions
- 5 End of Year 2017/18 Performance Monitoring Report 28 68

• Richard Rowlands - Corporate Performance Manager

6 Work Plan 2017/18 69 - 72

Next Meeting: Tuesday, 11 September 2018 at 10.00 am

Huw Evans

Huw Eons

Head of Democratic Services

Tuesday, 7 August 2018

Contact: Scrutiny 636292

Agenda Item 3



City and County of Swansea

Minutes of the Scrutiny Performance Panel – Service Improvement & Finance

Committee Room 5 - Guildhall, Swansea

Wednesday, 7 February 2018 at 10.30 am

Present: Councillor C A Holley (Chair) Presided

Councillor(s)Councillor(s)Councillor(s)P DowningP R Hood-WilliamsL JamesM H JonesP K JonesJ W JonesI E MannB J RowlandsD W W Thomas

Co-opted Member(s) Co-opted Member(s)

Other Attendees

Robert Francis-Davies Cabinet Member - Culture, Tourism & Major Projects

Officer(s)

Karen Gibbins Principal Librarian Information And Learning

Bethan Hopkins Scrutiny Officer

Frances Jenkins Strategic Manager Tourism Marketing and Events

Ben Smith Head of Financial Services & Service Centre and Section

151 Officer

12 Disclosure of Personal and Prejudicial Interests.

Lynda James – Personal interest item 6

13 Minutes.

Approved

14 Public Questions

None

15 Quarter 3 Budget Monitoring

- The overspend scale is improving, however the whole of the contingency fund will be spent
- 67% of savings proposals have been met
- Things are getting tight across all local authorities
- If suggested savings are not made by the end of the year, it compounds the impact on future budgets

- There are difficult decisions for Cabinet and Council
- Any non-savings will have to be met elsewhere as we are not drawing from general reserves
- Still working through full settlements regarding grants
- Reductions in grants will impact services
- This can disproportionally impact some services over others
- Very little unencumbered money comes to the Council
- The enhanced ER/VR rate is for a limited time and is an invest to save approach

16 Welsh Public Library Standards - Annual Performance Report 16/17

- The quality framework for libraries ensures that libraries meet certain standards
- There are 17 libraries in Swansea
- Housebound services for those who can't access libraries
- The libraries are spread throughout the authority
- Over 1.1 million people used the libraries in 16/17
- Link in with council priorities
- There are 18 core entitlements and 16 quality indicators to meet
- There are a couple of areas for improvement but overall the libraries perform very well
- 6th in Wales for physical visits despite the fact that buildings are stand alone and not bringing footfall in from multiuse buildings
- 3rd in Wales for regular and active borrowing
- 2nd highest in Wales for audio-visual and electronic borrowing
- There are high levels of customer satisfaction within the library service
- Reservations and requests are improving
- All libraries have wifi
- There is a new framework for 2017/2020 with an emphasis on health and wellbeing targeting people in the community with specific needs
- There are more targeted services and evaluations
- Cabinet Member noted that the libraries are now multi use and people are accessing them for a range of reasons and to access services which are being provided. This includes social interaction and helping tackle loneliness
- The Panel thanked the staff for their service in light of consistent cuts
- Cabinet member and head of service thanked the team for their contributions and hard work in difficult staffing circumstances

17 Work Plan 2017/18

- The next meeting on 12th February at 10.30am will be a pre-scrutiny of the Highways and Transportation Commissioning Review
- The meeting on 14th February at 10am and will look at the budget

Minutes of the Scrutiny Performance Panel – Service Improvement & Finance (07.02.2018) Cont'd

The meeting ended at 11.50 am

Chair



To/ Councillor Robert Francis-Davies Cabinet Member for Tourism and Major Projects Please ask for: Gofynnwch am: Overview & Scrutiny

Direct Line: Llinell Uniongyrochol: 01792 636292

e-Mail e-Bost: scrutiny@swansea.gov.uk

Date Dyddiad: 30th May 2018

BY EMAIL

Summary: This is a letter from the Service Improvement and Finance Panel to the Cabinet Member for Tourism and Major Projects following the meeting of the Panel in February 2018.

Dear Councillor Francis-Davies,

At a recent meeting the Service Improvement and Finance Performance Panel met to consider the Libraries Annual Report 2016/17.

We are grateful to all Officers for providing information and answering questions.

We have made a number of observations that we wish to share with you and have some questions we would be grateful to receive responses to.

We were impressed by the presentation we received and commend the staff for delivering this service during the difficult times of austerity. We also understand staffing pressures and would like to thank all library staff for their continued efforts.

We have some suggestions based on the information we received.

1. We heard that the service did not meet its quality indicator (QI 9) in relation to the percentage of material budget spent on Welsh reading material. We

OVERVIEW & SCRUTINY / TROSOLWG A CHRAFFU

SWANSEA COUNCIL / CYNGOR ABERTAWE
GUILDHALL, SWANSEA, SA1 4PE / NEUADD Y DDINAS, ABERTAWE, SA1 4PE
www.swansea.gov.uk / www.abertawe.gov.uk

I dderbyn yr wybodaeth hon mewn fformat arall neu yn Gymraeg, cysylltwch â'r person uchod To receive this information in alternative format, or in Welsh please contact the above feel it would be useful to have the percentage of money spent on Welsh materials in relation to the percentage of Welsh speakers in Swansea.

- 2. We heard that the service only partially met its quality indicator (QI 10) in relation to computers per capita. However the information provided does not say what the target was and by how much we missed it. This would be useful as it would show us how far away we were from meeting the requirement.
- 3. We feel that the service does not publicise itself enough and what it does in relation to its partnership working and community activities. We were most interested to hear about the complimentary events happening in libraries. Colouring and knitting clubs, toddler rhyme time, job clubs, half term activities, coffee mornings and much more is happening every week in our local libraries. These groups not only encourage people into the library to use its main services, it also contributes to addressing to wider social issues such as isolation, loneliness and social inclusion. This is a very positive and much needed role and we feel this should be publicised more.

We would like to thank the staff that came and delivered to us on the day and hope the good work continues.

I would be grateful to receive a reply to this letter by 20th June 2018.

Yours sincerely,

Councillor Chris Holley

Convener, Service Improvement and Finance Scrutiny Performance Panel

⊠ <u>cllr.chris.holley@swansea.gov.uk</u>



Cabinet Office

The Guildhall, Swansea, SA1 3SN www.swansea.gov.uk

Councillor Chris Holley
Convener
Service Improvement and Finance Scrutiny
Performance Panel

BY EMAIL

Please ask

Councillor Robert Francis-

for:

Davies

Direct Line:

E-Mail:

Cllr.Robert.Davies@swansea.gov.uk

Our Ref:

RFD/CM

Your Ref:

Date:

25 June 2018

Dear Councillor Holley,

Thank you for your letter of 30th May 2018 and I would respond as follows to the questions raised:

WPLS QI9 - Appropriate Reading Material - provision of Welsh language materials

It was reported in the 2011 census that 11.4% of the population of Swansea recorded that they speak, read and write in Welsh. Swansea Council Libraries reported that 1.4% of the materials budget was spent on Welsh language materials – the target for this quality indicator is 4%. In 2016/17, Welsh language material issues represented 1.3% of the total material issues for the library service. The spend on Welsh language materials was concentrated on children's stock, Welsh learners' materials and placed within the main Welsh speaking communities such as Pontarddulais, Clydach, Gorseinon and Morriston, as well as Central Library.

WPLS Q10 – Online access – total number of networked public access computers

Swansea Council Libraries reported that the total number of networked public access computers in libraries was 7.14 per 10,000 resident population - the target for this quality indicator was 9 per 10,000 resident population. It was reported in the WPLS return to Welsh Government that the library service was unlikely to meet this target due to the high population of Swansea and space restrictions in our smaller libraries. It was also reported that all libraries now provided Wi-Fi internet access and this had allowed customers to bring their own devices to libraries.

Marketing of library services

The library service has a marketing strategy that utilizes social media, community partnerships and outreach activities. The service has nearly 11000 followers across 3 social media platforms, with 73265 views of their profiles in the last year. All events are posted across social media, on the libraries' event page on the council's website and also marketed by staff in the libraries. The service undertakes outreach marketing through school and class visits, attendance at multi-agency events and participation in national schemes. Library staff also use partners in the community to cross market services and events. Posters and leaflets are distributed in high areas of traffic in the community such as doctors' surgeries, schools and local shops. The library service will ensure that it takes all opportunities to market its services age events as far as possible, including taking

advantage of forthcoming initiatives such as Libraries Week (8^{th} – 13^{th} October 2018), which this year concentrates on the value of libraries in supporting wellbeing in their communities

Reciprocally we will be grateful if Ward Members and colleagues across the Council actively reference the contribution of our Library Service and staff in delivering the Corporate Priorities of the Authority, supporting wellbeing, digital inclusion, information – advice and guidance and offering support for those most disadvantaged in the community. Without this mutual point of reference, recognition and support, we will struggle to ensure the wider community and Council are aware of the breadth of activities we facilitate and enable, from homework clubs through to ICT support, which helps us make the case for continued resourcing, despite the financial challenges we face as an authority.

Thank you for recognising this and for your continued support and kind words about the service.

I am copying in Councillor June Burtonshaw as the Cabinet Member with responsibility for Libraries, following the recent Cabinet re-organisation of duties.

Yours sincerely,

Councillor Robert Francis-Davies

Francis Device

CABINET MEMBER FOR INVESTMENT. REGENERATION & TOURISM

COPY TO: COUNCILLOR JUNE BURTONSHOW



City and County of Swansea

Minutes of the Scrutiny Performance Panel – Service Improvement & Finance

Committee Room 5 - Guildhall, Swansea

Monday, 12 February 2018 at 10.30 am

Present: Councillor C A Holley (Chair) Presided

Councillor(s)Councillor(s)Councillor(s)P R Hood-WilliamsL JamesM H Jones

J W Jones

Other Attendees

Mark Thomas Cabinet Member - Environment Services

Officer(s)

Stuart Davies Head of Highways & Transportation

Bethan Hopkins Scrutiny Officer

Phillip John Project Manager

Apologies for Absence

Councillor(s): P Downing, P K Jones, I E Mann, B J Rowlands and D W W Thomas

1 Disclosure of Personal and Prejudicial Interests.

None

2 Public Questions

None

3 Highways and Transportation Commissioning Review

Meeting abandoned due to issues with Cabinet papers. Further meeting to be advised.

Meeting took place on 14th February to include an additional report which was not included in the original paperwork.

Notes as follows;

(Note: This meeting was adjourned to the 14th February)

Minutes of the Scrutiny Performance Panel – Service Improvement & Finance (12.02.2018) Cont'd

- The report has been ongoing for quite some time but due to cross cutting reviews and changes it has been delayed
- The intention was to pull apart all of the service and analyse what was happening and benchmark where appropriate
- All services are attempting to be streamlined
- Also explored adverse funding proposals and rejected ones which were not appropriate
- Attempting to get staff to multitask as much as possible where appropriate
- There is a limit to the extent of cuts you can make before you damage a service
- The success of the Marina was recognised
- Formation of an Integrated Transport Unit was recognised as a positive
- Roads are hugely underfunded but the department is trying to be innovative
- Completing road safety audits for other local authorities to maximise income
- Very pleased that the bus station management is efficient and cost effective
- Issues around on street parking enforcement and difficulties in implementing residents parking schemes were discussed.
- Some roads are inspected monthly and some annually. There are repair timescales with severe road issues. We are in a better position than many other local authorities but fixing potholes does not improve the road network
- Not enough money is being spent on road maintenance and the maintenance of the areas surrounding the roads
- Explored whether there is a limit of money which can be spent in each electoral ward per year on PATCH Team repair works
- LED lighting has been successful; it has saved not only money but has led to energy reduction and a reduction of carbon emissions. Explored which areas of Swansea are still waiting for LED lights to be fitted
- The review is widespread and in great depth
- Compliments to the team for putting it all together

4 Exclusion of the Public

None

5 Highways and Transportation Commissioning Review

Discussed excluded items

The meeting ended at 11.10 am

Chair



To/
Councillor Mark Thomas
Cabinet Member for Environment
Services

Please ask for: Gofvnnwch am:

Overview & Scrutiny

Direct Line: Llinell Uniongyrochol:

01792 636292

e-Mail e-Bost: scrutiny@swansea.gov.uk

Date Dyddiad: 6th March 2018

BY EMAIL

Summary: This is a letter from the Service Improvement and Finance Panel Performance Panel to the Cabinet Member for Environment Services following the meeting of the Panel on 14th February 2018. It concerns the Highways and Transportation Commissioning Review.

Dear Councillor Thomas,

On 14th February 2018, the Service Improvement and Finance Performance Panel met to consider the Highways and Transportation Commissioning Review.

We are grateful to everyone involved for providing information and answering questions and we recognise the amount of work which has gone into this commissioning review.

We have made a number of observations that we wish to share with you and have some questions we would be grateful to receive responses to.

- 1. We feel that this commissioning review is too big. The scope and content of the work is too broad and does not form the basis for a coherent commissioning review. It may have been better to split the services out to create a more manageable document.
- 2. Regarding 3.2 the Central Transport Unit we feel that combining the services is the best way going forward and provides for more effective management of the services. A new site (yard) has been talked about for many years. Can you advise what progress has been made?

OVERVIEW & SCRUTINY / TROSOLWG A CHRAFFU

SWANSEA COUNCIL / CYNGOR ABERTAWE
GUILDHALL, SWANSEA, SA1 4PE / NEUADD Y DDINAS, ABERTAWE, SA1 4PE
www.swansea.gov.uk / www.abertawe.gov.uk

I dderbyn yr wybodaeth hon mewn fformat arall neu yn Gymraeg, cysylltwch â'r person uchod To receive this information in alternative format, or in Welsh please contact the above

- 3. Servicing vehicles and undertaking MOTs under a depot reorganisation would create a revenue stream which would be beneficial to the Council.
- 4. It is important to remember that bus services are vital to many people. Any changes will be a huge pressure for the public and for us as a Council. We should have a clear view of the subsidies and the reasons for them. Can you provide this?
- 5. In previous years we had an excellent relationship as part of the SWITCH group. It appears that we are moving back (albeit informally) to this arrangement and we believe this is a positive approach.
- 6. We were very pleased to see that the bus station management is both effective and cost neutral. It is a much improved bus station and this is a good outcome.
- 7. Not enough money is being spent on roadway and network maintenance. Continually patching roads is not a long term solution. Accompanying this, the areas surrounding the roads need to be looked at and dealt with as part of highways maintenance. Insufficient drainage and water discharging directly onto road surfaces is also contributing to the poor state of roads and causing problematic driving conditions. There is no clear view on the cost effectiveness of patching, in relation to resurfacing a road. Can you provide this?
- 8. Following on from this, can you advise whether there is a limit to the amount of road patching (in financial terms) which can be done in an electoral ward in one year?
- 9. We read about the money saving and environmental benefits of LED lighting. Which specific areas of Swansea are yet to have LED street lights installed? As a percentage, how much of Swansea does this represent?

This review was widespread in nature and required a great depth of work into each specific area. It was complex and thorough and we compliment the team for putting together the report.

I would be grateful if you could reply to this letter by 27th March 2018.

Yours sincerely,

Councillor Chris Holley

Convener, Service Improvement and Finance Scrutiny Performance Panel ⊠ cllr.chris.holley@swansea.gov.uk



Cabinet Office

The Guildhall, Swansea, SA1 4PE www.swansea.gov.uk

Councillor Chris Holley Convener, Service Improvement and Finance Scrutiny Performance Panel Please ask for: Councillor Mark Thomas
Direct Line: 01792 63 6926
E-Mail: cllr.mark.thomas@swansea.gov.uk

Our Ref: MT/JW

Your Ref:

Date: 22 March 2018

BY EMAIL

Dear Councillor Holley

SERVICE IMPROVEMENT AND FINANCE SCRUTINY PERFORMANCE PANEL, 14 FEBRUARY 2018 - HIGHWAYS & TRANSPORTATION COMMISSIONING REVIEW

Thank you for your letter dated 6th March which included a number of positive observations and recognition of the work put in to this review. These compliments have been passed on to the officers involved. It is recognised that the Highways and Transportation service is a large and complex service and hence it is unavoidable that the commissioning review was a very significant piece of work. It is very important that the review was a comprehensive and thorough assessment of the Service and I feel that this has been achieved.

I respond to the questions raised as follows:

2. Regarding 3.2 the Central Transport Unit – we feel that combining services is the best way going forward and provides for more effective management of the services. A new site (yard) has been talked about for many years. Can you advise what progress has been made?

In marketing the Pipehouse Wharf site (in support of the river corridor development) Cabinet and officers are committed to relocating the services currently based at the site, namely Central Transport Unit and Refuse and Cleansing, to alternative practical locations.

Whereas in previous years much consideration was given to a 'super depot', under current financial constraints this is not the most appropriate way forward.

Commercial discussions and background works are underway to facilitate:

a) the movement of Refuse and Cleansing operations up to Ferryboat Close where they will be in close proximity to our other waste operations; and

Page 2

b) the movement of our Central Transport Unit (fleet management) to a site further east on the Enterprise Park.

Alongside the commercial acquisitions process for these sites, the Council is engaged in drawing up and pricing designs for groundworks as appropriate. Given the current state of play it is hoped that these moves will take place during Spring 2019.

4. It is important to remember that bus services are vital to many people. Any changes will be a huge pressure for the public and for us as a Council. We should have a clear view of the subsidies and the reasons for them. Can you provide this?

The majority of bus services in the Swansea area are provided on a commercial basis by the bus companies. The Council's role is to monitor the commercial bus service network and identify any gaps in provision. If there are gaps, the Council has the authority to fill them by seeking competitive tenders for services that it feels are 'socially necessary'.

At present the Council funding for these services is in the region of £1.13m per annum and of this, around £500k is from a Welsh Government Bus Services Support Grant. Services provided by the Council are not allowed to compete with or undermine the viability of services provided by companies on a commercial basis.

The services that receive funding are those that the bus companies do not consider profitable so they are at times and on days where fewer people travel. The contracts range from single journeys to several journeys at particular times of day to whole networks in rural areas, such as Gower. Many of the services operate on weekdays in the early mornings and evenings, in rural areas, to housing estates off the main bus corridors and on Sundays / Bank holidays.

A summary of the current contracts is attached and can also be viewed on the Council's website at: www.swansea.gov.uk/article/7026/Bus-services-funded-by-the-council

The next planned round of tendering will be in 2019 but there are ongoing reviews in the light of decisions made by commercial bus operators and the need to consider replacement facilities for any services they decide to withdraw.

In order to monitor usage, contractors are required to supply information on passengers carried on a monthly basis and this is supplemented by on bus passenger surveys carried out by the Council's monitoring staff.



7. Not enough money is being spent on roadway and network maintenance. Continually patching roads is not a long term solution. Accompanying this, the areas surrounding the roads need to be looked at and dealt with as part of highways maintenance. Insufficient drainage and water discharging directly onto road surfaces is also contributing to the poor state of roads and causing problematic driving conditions. There is no clear view on the cost effectiveness of patching, in relation to resurfacing a road. Can you provide this?

It is recognised across the UK that there is a significant highways maintenance backlog and prioritising additional funding is the only way to tackle the problem. In Swansea an additional £1m of insurance fund money has been spent on highways every year over the last four years and a further £1.4m of expenditure has been allocated on highways this year in response to the commissioning review. In addition to this the Welsh Government have provided an additional capital contribution of £1.8m for highway maintenance during 2017/18.

There is a very clear view over the cost effectiveness of reactive repairs and patching compared to resurfacing works. In short it is an accepted industry fact that the most cost effective treatments are preventative, followed by large scale quality resurfacing, structural patching and finally reactive measures. These issues are well understood and form the principals of the All Wales Asset Management Programme of which the Authority is a lead member.

In terms of value for money reactive maintenance is far more expensive than resurfacing, with 8 to 10 times being typical examples being quoted. No exact figure can be given as it will vary between repairs and treatments but this is an accepted principal. The authority aims to maximise its spend on both preventative maintenance, resurfacing and proactive patching however safety maintenance is a statutory requirement and therefore as network condition deteriorates the percentage spend on reactive maintenance will increase.

8. Following on from this, can you advise whether there is a limit to the amount of road patching (in financial terms) which can be done in an electoral ward in one year?

In terms of the PATCH programme we are currently committed to 1 week per ward per year with the remaining weeks of the programme allocated on an engineering needs basis determined by the condition of the road. In terms of safety patching this is carried out as a result of routine safety inspections. In terms of finance there is no limit as each scheme will be designed on need and costed accordingly.



Page 4

9. We read about the money saving and environmental benefits of LED lighting. Which specific areas of Swansea are yet to have LED street lights installed? As a percentage, how much of Swansea does this represent?

In general all areas of Swansea have had LED street lamps installed. The exceptions to this are as follows:

- Columns that have been identified as needing to be changed under the structural testing programme (1.4% of the network).
- Main roads due to the costs of lanterns for the taller columns (10M and 12M) dimming gear has been fitted as an economic alternative (13.5% of the network).
- Lights on non-adopted highway these are spread through the County (3.8% of the network).

In addition, there are some lights in the City Centre that have not been converted, these being:

- Kingsway omitted due to the proposed improvement scheme.
- Wind Street L.E.D.s are unsuitable for the decorative columns.
- Princess Way these are taller columns but dimming gear has not been fitted, in support of the night time economy and health and safety.

I trust this information provides a response to the issues recorded at the Service Improvement and Finance Scrutiny Performance Panel.

Yours sincerely

Mali Thaus

COUNCILLOR MARK THOMAS

CABINET MEMBER FOR ENVIRONMENT SERVICES





City and County of Swansea

Minutes of the Scrutiny Performance Panel – Service Improvement & Finance

Committee Room 5 - Guildhall, Swansea

Wednesday, 28 March 2018 at 10.30 am

Present: Councillor C A Holley (Chair) Presided

Councillor(s)Councillor(s)Councillor(s)P DowningP R Hood-WilliamsL JamesP K JonesJ W JonesI E Mann

B J Rowlands D W W Thomas

Officer(s)

Bethan Hopkins Scrutiny Officer

Richard Rowlands Corporate Performance Manager

Apologies for Absence Councillor(s): M H Jones

1 Disclosure of Personal and Prejudicial Interests.

None

2 Minutes.

Approved

3 Public Questions

None

- 4 Q3 Performance Monitoring Report 2017/18
 - Richard Rowlands attended to give his update on the Q3 Performance Report 2017/18
 - 58% of targets have been met in the Corporate Performance Against Target
 - Page 13 of the report shows that Transformation and Future Council priority is showing a decline in performance

Priority 1 -Safeguarding

AS8/AS9/Measure 19 are all showing declining results

 CFS18/CFS19/Measure 24 all have declining trends due to a high demand level – Cllr Paxton Hood-Williams the convener of the Childs Services Scrutiny Performance Panel stated that although the measures have declining trends, it is important that the safeguarding issues are identified and the performance panel are monitoring this

Priority 2 – Education and Skills

- EDU016a has a slight downturn from last year
 - **Priority 3 Economy and Infrastructure**
- EC4 There has been a delay in the building of new houses
 Priority 4 Tackling Poverty
- SUSC1/SUSC3 Both show a gradual decline in performance but the Panel is unsure how effective perception opinions are at measuring performance <u>Priority 5 – Transformation and Future Council</u>
- CUST6/SUSC2 Decline in trends, again down to public opinions
- CHR002 A task and finish group has been established to review Terms and Conditions including the management of absence policy
- FINA6 this measure is still achievable but has been delayed
- Because targets change each year, it is very hard to measure consistency
- There are attempts to get consistency in the measures themselves so trends can be developed
- Corporate Performance Manager can bring along trend data for some PIs if he knows which ones the Panel wants in advance

5 Work plan 2017-2018

 Discussed the remainder of the work plan – charges item scheduled for the next meeting

The meeting ended at 11.00 am

Chair



To/ Councillor Rob Stewart Cabinet Member for Economy and Strategy Please ask for: Gofynnwch am:

Overview & Scrutiny

Direct Line: Llinell Uniongyrochol: 01792 636292

e-Mail e-Bost: scrutiny@swansea.gov.uk

Date Dyddiad:

27th April 2018

BY EMAIL

Summary: This is a letter from the Service Improvement and Finance Performance Panel to the Cabinet Member for Economy and Strategy following the meeting of the Panel on 28th March 2018. It concerns the Quarter 3 Performance Monitoring Report 2017/18.

Dear Councillor Stewart,

On 28th March 2018, the Service Improvement and Finance Performance Panel met to consider the Quarter 3 Performance Monitoring Report 2017/18.

We would like to thank Richard Rowlands for attending to brief the Panel on the report.

We have made a number of observations that we wish to share with you.

- 1. The performance of free school meals pupils remains stable at key stages 2 and
- 3. However, the gap in performance for free schools meals pupils had widened in 2017 at key stages 4 and at foundation phase. We would like to find out if there are any underlying issues and what is being done to address this?
- 2. We read that commercial floor space continues to be delivered via the Vibrant and Viable Places funded schemes with public and private sector partners across the City Centre. Can you provide us with the figure relating to the amount of floor space which is due to be delivered?
- 3. Training and employment person weeks are being created by the Councils Beyond Bricks and Mortar scheme for the unemployed and economically inactive. Can you provide us with the number of training weeks being created?

OVERVIEW & SCRUTINY / TROSOLWG A CHRAFFU

SWANSEA COUNCIL / CYNGOR ABERTAWE GUILDHALL, SWANSEA, SA1 4PE / NEUADD Y DDINAS, ABERTAWE, SA1 4PE

www.swansea.gov.uk / www.abertawe.gov.uk

I dderbyn yr wybodaeth hon mewn fformat arall neu yn Gymraeg, cysylltwch â'r person uchod To receive this information in alternative format, or in Welsh please contact the above Page 19

- 4. The number of new housing units created in Swansea City Centre (as a result of V&VP Realising the Potential funding) is below target due to the delay of one scheme. Can you provide details of the delay?
- 5. The selected operators for the Arena project are very close to signing the legal agreement. Can you provide a timescale for this?
- 6. We read that demolition of 232 and 233 Oxford St was due to commence in February. Could you please provide us with a breakdown of the demolition? Firstly as a breakdown for each property, then as an overall cost if the combined figure is different.
- 7. Can you provide us with an update on the funding review which took place in March relating to the mid-term Heritage Lottery Funding review for the Hafod Copperworks?

In addition, the Panel were concerned to read about high levels of staff sickness and we will be contacting the relevant department for a further breakdown relating to this.

Please respond by 18th May 2018.

Yours sincerely,

Councillor Chris Holley

Convener, Service Improvement and Finance Scrutiny Performance Panel

⊠ cllr.chris.holley@swansea.gov.uk



Councillor Chris Holley
Convener – Service Improvement &
Finance Scrutiny Performance Panel

BY EMAIL

Cabinet Office

The Guildhall, Swansea, SA1 3SN www.swansea.gov.uk

Please ask for: Co

Councillor Rob Stewart

Direct Line:

01792 63 6141

E-Mail:

cllr.rob.stewart@swansea.gov.uk

Our Ref:

RS/KH

Your Ref:

Date:

17 May 2018

Dear Councillor Holley

Thank you for your letter dated 27th April 2018.

I respond to the points you raised as follows.

1. The performance of free school meals remains stable at key stages 2 and 3. However, the gap in performance for free school meals pupils had widened in 2017 at key stages 4 and at foundation phase. We would like to find out if there are any underlying issues and what is being done to address this?

The gap has widened at key stage 4 primarily because of changes to qualifications in Wales. There are now fewer options for pupils to take vocational qualifications than in previous years. In schools with high FSM pupils, there has generally been higher update of vocational courses at GCSE, up until 2017. For pupils to achieve the L2+, only 2/5 of the 5 GCSEs could be non-GCSEs, down from 60% in previous years.

In addition, the English component of L2+ and CSI became English language only, as opposed to English language or literature. There were also changes to the English language which made written accuracy more demanding. In mathematics, 2017 saw the introduction of an additional maths GCSE – maths/numeracy. Therefore this increased the exam load, and furthermore, the maths/numeracy is very language heavy, which probably impacted on FSM performance as these pupils performed 3% points lower than normal maths nationally.

Overall, these factors impacted on all pupils, but more for those eligible for FSM.

In order to support schools with the qualification changes, regional Leaders of Learning have been appointed to support core subjects at secondary schools.

The last three year 2 cohorts show small reductions in FSM and SEN but a small rise in EAL:-

Year	Cohort	FSM	SEN	EAL A-C	% FSM	% SEN	% EAL A-C
2015	2827	604	864	288	21.4%	30.6%	10.2%
2016	2656	569	806	302	21.4%	30.3%	11.4%
2017	2692	544	799	293	20.2%	29.7%	10.9%

FSM is falling slightly. Eligibility rules have since changed due to universal credit so it's difficult to compare after 2017. SEN for Year 2 is higher than County average each year (about 25% overall in Swansea). EAL is also high for Year 2 – about 3% higher than County average each year due to large numbers of early stage English learners who catch up later.

2. We read that commercial floor space continues to be delivered via the Vibrant and Viable Places funded schemes with public and private sector partners across the City Centre. Can you provide us with the figure relating to the amount of floor space which is due to be delivered?

In the 2017/18 financial year 11,802m² of commercial floor space was delivered via the Vibrant & Viable Places funding scheme.

3. Training and employment person weeks are being created by the Council's Beyond Bricks and Mortar scheme for the unemployed and economically inactive. Can you provide us with the number of training weeks being created?

In 2017/18 in excess of 2300 Training and employment person weeks have been created by the Council's Beyond Bricks & Mortar scheme for the unemployed and economically inactive.

4. The number of new housing units created in Swansea City Centre (as a result of V&VP realizing the Potential funding) is below target due to delay of one scheme. Can you provide details of the delay?

The number of new housing units created in Swansea City Centre (as a result of V&VP funding) was 80 units. The delay of one scheme, 15-20 Castle Street, owing to 3rd party delivery issues, has now been overcome and the scheme is now actually on site. When completed in early 2019, it will deliver an additional 22 units.

5. The selected operators for the Arena project are very close to signing the legal agreement. Can you provide a timescale for this?

The selected operator for the Arena project, Ambassador Theatre Group, have now signed the legal agreement and a launch event has been held in London.

6. We read that demolition of 232 and 233 Oxford street was due to commence in February. Could you please provide us with a breakdown of the demolition? Firstly as a breakdown for each property, then as an overall cost if the combined figure is different.



The pre-start removal of Licensed Asbestos from 232/233 Oxford Street cost £13,836. The tender figure for demolition of 232/233 Oxford Street and soft strip of Barclays Bank is £346,434. This tender includes for building works to Party Walls 231/232 and 233/234, basement infill to 232/233, basement protection to 231/232 and 233/234, site surface water drainage and surfacing the footprint.

7. Can you provide us with an update on the funding review which took place in March relating to the mid-term Heritage Lottery Funding review for the Hafod Copperworks?

The Development Review meeting (mid-term review) held on the 9th March with the Project Team and HLF Case Officer, and HLF Appraiser was well received. Some constructive feedback was received to further refine some documents to support the application in readiness for the Stage 2 submission by the deadline, 24th May 2018 to HLF. The Project Team is therefore progressing at haste the Stage 2 submission by the deadline.

Yours sincerely

COUNCILLOR ROB STEWART

LEADER & CABINET MEMBER FOR ECONOMY & STRATEGY





City and County of Swansea

Minutes of the Scrutiny Performance Panel – Service Improvement & Finance

Committee Room 5 - Guildhall, Swansea

Tuesday, 5 June 2018 at 10.00 am

Present: Councillor C A Holley (Chair) Presided

Councillor(s)Councillor(s)Councillor(s)M H JonesP K JonesJ W Jones

D W W Thomas

Co-opted Member(s) Co-opted Member(s)

Other Attendees

Officer(s)

Bethan Hopkins Scrutiny Officer

Apologies for Absence

Councillor(s): P R Hood-Williams, L James, I E Mann and B J Rowlands

Co-opted Member(s): Other Attendees:

1 Election of Panel Convener

- Councillor Chris Holley was elected as the Panel Convener for the year 2018/2019
- 2 Disclosure of Personal and Prejudicial Interests.

None

3 Terms of Reference

- The Panel read through the Terms of Reference
- They observed that there is guidance from Welsh Government which states that "There is a clear role for an authority's scrutiny function in its improvement processes: as part of its role in holding decision makers and policy makers to account, and in its policy development role"
- It was highlighted that Scrutiny looks back at practices, looks at current practices and makes recommendations about how policy can move forward

Minutes of the Scrutiny Performance Panel – Service Improvement & Finance (05.06.2018)

Cont'd

- Scrutiny Panels are there to make suggestions around policy and performance. Policy Development Committees focus on the detail and practicalities of achieving these.
- A letter will be sent from the Panel to the Scrutiny Programme Committee highlighting these issues

4 Notes, Conveners Letter and Response

Notes and letters all agreed as an accurate record of work

5 Public Questions

None

6 Work Plan 2018/19

- The Panel went through the work plan and were happy with the content
- They observed that this plan is flexible and other items may be added or moved as the year goes on
- The meeting is potentially clashing with planning site visits on a Tuesday morning – the meetings will be rescheduled and pushed back by a week to avoid the clash

The meeting ended at 10.25 am

Chair



To/
Councillor Mary Jones
Chair of the Scrutiny
Programme Committee

Please ask for: Gofynnwch am:

Overview & Scrutiny

Direct Line: Llinell Uniongyrochol:

01792 636292

e-Mail e-Bost: scrutiny@swansea.gov.uk

Date Dyddiad: 9th July 2018

BY EMAIL

Summary: This is a letter from the Service Improvement and Finance Panel to the Chair of the Scrutiny Programme Committee following the meeting of the Panel on 5th June 2018. It concerns the Terms of Reference of the Service Improvement and Finance Performance Panel and the aims of Scrutiny in general.

Dear Councillor Jones,

I am writing to you with the comments of the members of the Service Improvement and Finance Panel in relation to the role of Scrutiny in policy development and the link with the Policy Development Committees.

The Welsh Government states that "There is a clear role for an authority's scrutiny function in its improvement processes: as part of its role in holding local decision makers and policy makers to account, and in its policy development role".

From this we understand that Scrutiny Panels investigate not only performance but historic policy, current policy and make recommendations for improvement to policy and service provision. This has long been the role of Scrutiny and there is no indication from Welsh Government that this will change.

We feel that there should be a clear mandate of work for Policy Development Committees, with a clear statement about their role as policy developers. Policies are statements of intent and guide how a system should work. This is what the Policy Development Committees should be involved in.

Scrutiny Panels are there to make suggestions around policy and performance. Policy Development Committees focus on the detail and practicalities of achieving these. These areas are quite different in practice.

OVERVIEW & SCRUTINY / TROSOLWG A CHRAFFU

SWANSEA COUNCIL / CYNGOR ABERTAWE GUILDHALL, SWANSEA, SA1 4PE / NEUADD Y DDINAS, ABERTAWE, SA1 4PE

www.swansea.gov.uk / www.abertawe.gov.uk

I dderbyn yr wybodaeth hon mewn fformat arall neu yn Gymraeg, cysylltwch â'r person uchod To receive this information in alternative format, or in Welsh please contact the above



Any form of development will need to be scrutinised and as such we need to understand the work plans of these committees so that the program committee can ask any panel/working group to look at the piece of development.

We are hopeful that by clearly clarifying the role of Scrutiny and Policy Development Committees there will be productive outcomes from both.

This letter does not seek a formal response but we would be grateful to receive any feedback.

Yours sincerely,

Councillor Chris Holley

Convener, Service Improvement and Finance Scrutiny Performance Panel

⊠ cllr.chris.holley@swansea.gov.uk

OVERVIEW & SCRUTINY / TROSOLWG A CHRAFFU

Swansea Council / Cyngor Abertawe Guildhall, Swansea, SA1 4PE / Neuadd Y Ddinas, Abertawe, SA1 4PE

www.swansea.gov.uk / www.abertawe.gov.uk

I dderbyn yr wybodaeth hon mewn fformat arall neu yn Gymraeg, cysylltwch â'r person uchod To receive this information in alternative format, or in Welsh please contact the above

Agenda Item 5



Report of the Cabinet Member for Business Transformation & Performance

Cabinet - 19 July 2018

End of Year 2017/18 Performance Monitoring Report

Purpose: To report corporate performance 2017/18.

Policy Framework: Delivering a Successful & Sustainable Swansea

Corporate Plan 2017/22

Sustainable Swansea – Fit for the Future

Consultation: Access to Services, Finance, Legal.

Recommendation(s): It is recommended that:

the performance results are noted and reviewed to help inform executive decisions on resource allocation and, where relevant, corrective actions to manage and improve performance and efficiency in delivering national and local priorities.

Report Author: Richard Rowlands

Finance Officer: Paul Roach

Legal Officer: Debbie Smith

Access to Services Officer: Sherrill Hopkins

1.0 Introduction

- 1.1 This report presents the performance results for 2017/18 delivering the Council's Well-being Objectives (priorities) described in the Corporate Plan 2017/22 *Delivering a Successful & Sustainable Swansea*.
- 1.2 The outturn presented in the performance tables (Appendix A) incorporates an overview of performance that needs to be considered alongside the current financial situation of the Council.
- 1.3 The financial resources required to achieve the specified performance levels in 2017/18 have been provided in the approved budget. As part of the work on *Sustainable Swansea Fit for the future* there will be an increased focus on understanding the level of activity and outcomes that Page 29

are achieved for the budget allocated so that choices can be made about relative priorities.

2.0 Performance and Improvement

- 2.1 Performance is judged using the results measured by Corporate Plan performance indicators compared to agreed targets.
- 2.2 Improvement is measured by comparing the results of Corporate Plan performance indicators against the results from the same period last year where comparison is possible.
- 2.3 It is important to point out that each of the corporate priorities cannot be seen in isolation from each other. Each priority both affects and is affected by the others. For example, Improving Education and Skills is both important to our efforts to tackle poverty and improve the economy. For this reason, many of the performance indicators allocated to measuring one priority can also be used to show progress meeting other priorities.

3.0 Outturn

- 3.1 The Corporate Plan performance indicators measure progress meeting the following key priorities:
 - i) Safeguarding people from harm.
 - ii) Improving education and skills.
 - iii) Transforming our economy & infrastructure.
 - iv) Tackling poverty.
 - v) Transformation & future Council development.
- The outturn for 2017/18 shows that **32 out of 63 (51%)** Corporate Plan performance indicators (that had targets) met their targets. **31 out of 55 (56%)** comparable Corporate Plan performance indicators also showed improvement compared to 2016/17.
- The report also contains the provisional outturn for 2017/18 of the Council's performance against national Public Accountability Measures (PAMs). The results show that 63% of PAMs met their targets and 65% of comparable PAMs improved compared to 2016/17.
- 3.4 The performance tables in Appendix A also set out an overview of performance for each Corporate Plan priority provided by Directors and Heads of Service who are the responsible leads; these overviews are set out in para 4.0.

4.0 Context: Overviews of Performance in 2017/18

4.0.1 The following overviews provided by responsible departments describe the context to the performance meeting the Council's key priorities as at the end of 2017/18.

- 4.1 Safeguarding people from harm
- 4.1.1 The Council has rightly set challenging targets in relation to performance linked to the exercise of its corporate safeguarding responsibilities. Despite that a number of these challenging targets have just been missed, the Council is continuing to robustly exercise and meet its safeguarding responsibilities.
- 4.1.2 There are particularly encouraging signs that our more preventative and outcome focussed model of adult social care is taking effect with improved performance in relation to carers assessments, annual reviews, local area coordination, effective re-ablement & the overall rate of adults receiving formal care and support.
- 4.1.3 Pressures linked to the number of deprivation of liberty safeguarding referrals remain high whilst significant improvement in reducing delayed transfers of care from hospital have been achieved as the year has progressed.
- 4.1.4 Children services continues to experience considerable pressure linked to higher than expected levels of demand this year. This has effected performance across a range of indicators. Nevertheless progress is being made in reducing the overall number of children subject to care and support towards year end albeit that the numbers of children subject to a child protection plan remains high.
- 4.1.5 Of most concern is the spike in the number of looked after children (LAC), which mirrors a national trend this year. The overall rate of LAC remains significantly lower than comparable Welsh local authorities but we must redouble our efforts in both early help and statutory children services to ensure families are being effectively supported with timely and proportionate family support.
- 4.1.6 The roll out of safeguarding training to all staff and Elected Members continues and despite some gaps the extent to which the whole Council workforce understands and is demonstrably able to contribute to 'safeguarding being everyone's business' is commendable.
- 4.2 Improving education & skills
- 4.2.1 The performance indicator results demonstrate an improving picture overall with improvements on the previous year's results for the expected outcomes at Foundation Phase, Key Stage 2 and Key Stage 3. Despite an increase in percentages to the previous year, some targets have been missed and there continues to be work to support schools on accurate teacher assessment and ensure that pupils are well within the level of performance required.
- 4.2.2 There is a disparity between targets and outputs in Key Stage 4 indicators. Targets were difficult to predict due to the significant changes to qualifications and the loss of key skills counting towards these indicators. However, Swansea's performance was above the expected

- benchmark level and results should not be compared with previous years as performance across Wales declined.
- 4.2.3 The rate of improvement has slowed across the national tests. Welsh Government have clearly stated that these tests should be used diagnostically rather that as an accountability measure and schools are now taking this on board.
- 4.2.4 The Partneriaeth Sgiliau Abertawe/Swansea Skills Partnership (PSA) is being launched in the summer term of 2018 and will comprise membership from all education sectors in the authority. The aim of this partnership will work towards a number of steps to meet the Well-being Objectives in the Corporate Plan including ensuring that the skills and qualifications that children and young people attain meet the longer-term aspirations of the city; including those that will arise from the Swansea Bay City Deal.
- 4.2.5 Attendance continues to be closely monitored due to the importance of children and young people attending school regularly to achieve the skills and qualifications they need. The highest ever results for Swansea were achieved in the 2016-2017 academic year; however, the challenging targets were not realised. Further challenge will be required to ensure high levels of attendance across schools.
- 4.2.6 The level of children becoming NEET (Not in Education, Employment or Training) was unchanged from the previous year. The Cynnydd project continues to support children who are at risk of becoming NEET, providing tailored interventions to individual pupils in key stages 3 and 4 to prevent them from becoming disengaged from learning.
- 4.3 Transforming our economy and infrastructure
- 4.3.1 Performance shows that we have achieved our targets against the vast majority of key indicators and we are therefore making solid progress in delivering our objectives.
- 4.3.1 The challenge now will be to maintain and improve on this into 2018/19. In particular, significant additional commercial floor space has been delivered via the Vibrant & Viable Places funded schemes with public and private sector partners across the City Centre.
- 4.3.2 Over 2300 Training and employment person weeks have been created by the Council's Beyond Bricks & Mortar scheme for the unemployed and economically inactive. The percentage of all Planning Applications determined within 8 weeks is above target at just over 87%, and so is the percentage of major applications approved at 93%.
- 4.3.3 Unfortunately, the number of new housing units created in Swansea City Centre (because of V&VP Realising the Potential funding) has missed target by approximately 20% due to the delay of one scheme, 15-20 Castle Street. However, encouragingly this scheme is now on site, and

- when completed in early 2019, this will deliver an additional 22 units, meaning our target will be actually be achieved, albeit belatedly.
- 4.3.4 Delayed commencement of property projects on site has also affected our indicator that measures the value of inward investment on land owned by the council, where a value of £26m was achieved against a target of £35m. Again, these delayed schemes will feature in 2018/19 and so their contribution to Swansea's regeneration is only delayed, not lost.
- 4.3.5 Looking at some of the major priorities, the selected operator for the Arena project, ATG, have now signed the legal agreement and a launch event has been held in London. At the end of 2017/18, procurement of the primary contractor for Digital Square & Arena continued and several shortlisted contractors bid on Pre-Qualification Questionnaire responses.
- 4.3.6 Meanwhile, RIBA Stage 3 designs are progressing well and enabling works are set to start on site August 2018, with the main works commencing early in the New Year. Following the acceptance of the WEFO £4m funding offer, the Kingsway infrastructure project progresses on site with the appointment of Dawnus. Alun Griffiths Construction has been also been appointed to undertake demolition of 2 properties on Oxford Street to form the new link with The Kingsway as part of the Employment Hub development. These works will be commencing on site imminently.
- 4.3.7 WSP have been appointed as multi-disciplinary consultant to the review proposals (phase 1) for the Employment Hub with a view to development of the project. A digital services consultant has also been appointed to advise on the digital technology aspects of the project.
- 4.3.8 The Local Development Plan Inquiry is well advanced and will be completed in June with LDP adoption envisaged before the end of 2018. Work also continues to progress other key objectives to transform our Economy & Infrastructure, such as Hafod Copperworks where detailed design stage is progressing. Heads of terms are to be reported to Cabinet for Penderyn and Skyline next month.
- 4.3.9 £46m has now been spent in helping to bring Council properties up to the Welsh Housing Quality Standard. The first phase of the More Homes project, delivering new Council properties in Colliers Way is now complete and tenants have now moved into the new passivhaus properties.
- 4.3.10 This period also included us undertaking a series of consultation events to reformulate our plans for the role of culture in delivering the Corporate Priority, following a high profile campaign during our bid for the UK City of Culture, where Swansea was the only Welsh city and one of only five cities in the UK to reach the shortlist. Momentum and ambition was maintained by the announcement of high profile events such as Little Mix and The Killers booking the Liberty Stadium and Singleton Park as the

location for one of only four UK wide BBC Music's Biggest Weekend events.

4.4 Tackling Poverty

- 4.4.1 The performance indicators demonstrate some of the supporting factors enabling the Council to tackle poverty and move people towards prosperity.
- 4.4.2 In terms of delivering the steps to meet the Well-being Objective in the Corporate Plan for Tackling Poverty we are:
 - Implementing the revised Poverty Strategy to empower local people, change cultures to emphasise tackling poverty is everyone's business and target resources to maximise access to opportunity and prosperity.
 - Working with our Health partners to ensure that, through our Early Years Strategy, children in their early years and at Foundation Phase achieve their expected language, emotional, social and cognitive development and are ready for learning and for school.
 - Through our Youth Progression Framework, ensuring that young people are able to access employment, education or training after reaching 16 years of age.
 - Helping to address the impacts of Welfare reform, such as supporting people to claim the full benefits they are entitled to so that they are able to maximise their income.
 - Investing to improve housing and build more energy efficient Council homes and affordable housing to help meet housing need, reduce fuel bills, regenerate estates and bring wider economic and employment benefits.
 - Preventing homelessness and support people to maintain their tenancies to help maintain stability and security for families, safeguard health and well-being and prevent social exclusion.
 - Exploring creating our own energy venture to provide low-cost energy to homes helping to tackle high domestic fuel bills and fuel poverty.
 - Supporting tackling climate change and help eradicate fuel poverty and boost economic development through the ARBED scheme and energy efficiency measures in social housing.
 - Exploring tax relief and support for food bank locations and encourage businesses to reduce food waste by supplying goods to local food banks, whilst exploring sustainable options for reducing food poverty.
 - Piloting 30 hours of free childcare in conjunction with the Welsh Government and to help reduce barriers to employment.
 - Evaluating the impact on poverty and working to ensure every community has a reliable, affordable and quality bus service to help reduce barriers to employment.
 - Supporting individuals to overcome their barriers to employment through our person-centred employability approach, Swansea Working.

- Helping Swansea's poorest communities tackle poverty by accessing arts, culture and heritage in order to boost skills, confidence, selfesteem and aspiration.
- Implementing the Community Cohesion Delivery Plan to promote cohesive and inclusive communities in Swansea.
- 4.4.3 The only target in which we have seen a reduction in performance is in the percentage of people across Swansea who are satisfied or very satisfied with their local area as a place to live. The target was only narrowly missed and showed a decline in performance compared to last year; it remains strong at over 85%.
- 4.4.4 We want to continue with our plans to involve local people more in setting local priorities and making decisions affecting their areas. This will be supported through implementing the Community Cohesion Delivery Plan to promote cohesive and inclusive communities in Swansea.
- 4.5 Transformation & future Council development
- 4.5.1 The Council has embarked on some ambitious changes and projects this year to achieve both the well-being objectives articulated in the Corporate Plan and Sustainable Swansea Fit for the Future goals.
- 4.5.2 A significant amount of channel shift to online services has been implemented this year, evidenced in the CUST2a (online payments) and CUST2b (forms completed online) indicators.
- 4.5.3 Fifteen of the seventeen planned commissioning reviews are now completed and in implementation, improving efficiency and effectiveness for Swansea residents and businesses and reducing the cost of Council services.
- 4.5.4 Training and development has been a key priority this year ensuring the Council has the workforce for the future, which is reflected in the WORK11 (staff satisfaction with the support they get to learn new skills) indicator. This started by articulating the vision and direction in the Organisational Development Strategy. Delivery of the implementation plan will continue to be a key focus for 2018-19 across a whole range of different initiatives.
- 4.5.5 The Council remains committed to improving its engagement with residents and businesses and will continue to prioritise development of a co-productive approach to changing, designing and delivering services during 2018-19. Community engagement and co-production is already being used including for the Services in the Community project and pilots.
- 4.5.6 The Digital Strategy is reaching its third year of implementation with a significant amount of technology deployed to support new ways of working for staff and new online services for residents and businesses. In 2018-19, digital channels will continue to expand in order to grow public engagement.

- 4.5.7 The Council has restructured provision of Welsh Language services, bringing together a range of functions and aligning this with responsibilities for the Welsh Language Standard. This will provide the building block to develop all languages in 2018-19. In addition, 126 Welsh Language training sessions were delivered during the year.
- 4.5.8 In 2017-18 the Council launched a project to prepare for the new General Data Protection Regulation (GDPR) changes, reflected in the new indicators at PROC11 (self-referral for breaches). New ways of working will continue to embed during 2018-19 when GDPR goes live.
- 4.5.9 Two areas of primary focus for 2018-19 reflect the two red indicators: Projects and controls to address sickness levels (CHR002) and delivery of General Fund Revenue savings and income (FINA6).

5.0 Considerations

- 5.1 When making comparisons between previous years and 2016/17, the following should be considered:
- 5.1.1 The nature and number of some performance indicators (PIs) has changed between these two periods and therefore direct comparisons may not always be appropriate.
- 5.1.2 Many of the performance measures are new and definitions may need further refinement.
- 5.1.3 Some targets for new performance indicators are still being baselined.
- 5.1.4 Some data will be enhanced and improved to be more robust as data collection methods are developed and / or refined by services over the coming quarters.
- 5.1.5 The results do not always account for changes in resources and workload during that period (although details can be seen in the numerator and denominator information and in the comments column of the data tables attached to this report).
- 5.1.6 There may be changes to the numerator and denominator information that may affect the trends by showing a decline while the volume of work has increased.

6.0 Equality & Engagement Implications

6.1 This report has no direct equality and engagement implications itself although the data reported may form part of the information that leads to a service screening for and undertaking an EIA as required.

7.0 Financial Implications

7.1 In the current and anticipated financial environment further discussion and consideration will be required around priorities and target setting for performance improvement as part of *Sustainable Swansea – fit for the future*.

8.0 Legal Implications

8.1 There are no legal implications associated with this report.

Background Papers: None

Appendices: Appendix A – End of Year 2017/18 Performance Monitoring

Report



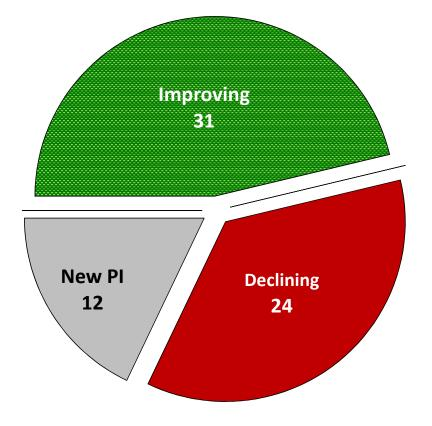
Corporate Performance against Target

Overall Council Summary

Corporate Performance compared to Previous Year

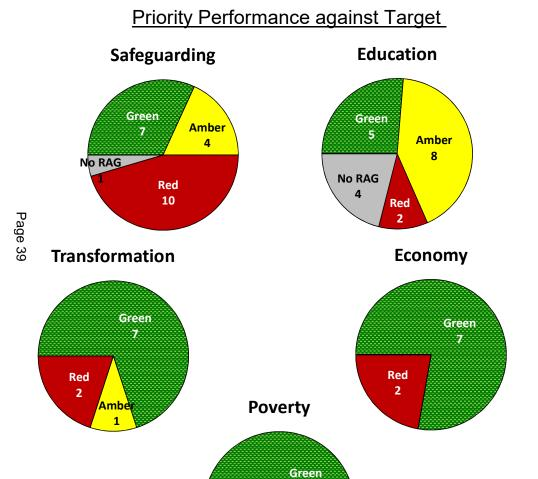
Green 32 No RAG 5 Red 16

Overall Council Summary



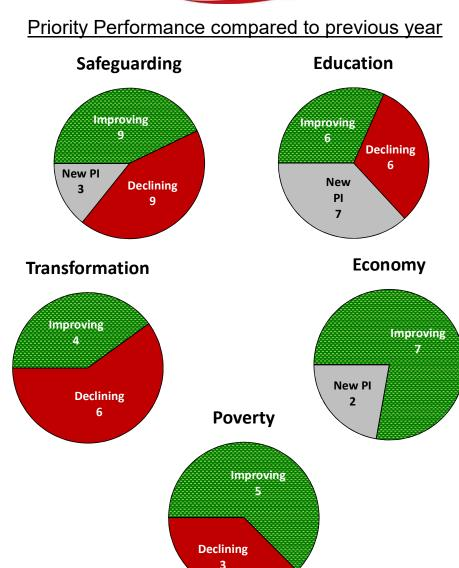
Performance Report - Annual 2017/18





6

Amber



Performance Report - 2017/18 Annual



AMBER
Within 5% of
Target





PI & desired direction	Result	Target	Performance	Comparison to	N – Nur D – Dend		Comments	Head of
of Travel	2017/18	2017/18	2016/17	2016/17	2017/18	2016/17	(Explanation and Actions)	Service

Priority 1: Safeguarding Vulnerable People

Priority Lead's Overview

The Council has rightly set challenging targets in relation to performance linked to the exercise of its corporate safeguarding responsibilities. Despite that a number of these challenging targets have just been missed, the Council is continuing to robustly exercise and meet its safeguarding responsibilities.

There are particularly encouraging signs that our more preventative and outcome focussed model of adult social care is taking effect with improved performance in relation to carers assessments, annual reviews, local area coordination, effective re-ablement & the overall rate of adults receiving formal care and support.

Pressures linked to the number of deprivation of liberty safeguarding referrals remain high whilst significant improvement in reducing delayed transfers of care from hospital have been achieved as the year has progressed.

Children services continues to experience considerable pressure linked to higher than expected levels of demand this year. This has effected performance across a range of indicators. Nevertheless progress is being made in reducing the overall number of children subject to care and support towards year end albeit that the numbers of children subject to a child protection plan remains high.

Of most concern is the spike in the number of looked after children which mirrors a national trend this year. The overall rate of LAC remains significantly lower than comparable Welsh local authorities but we must redouble our efforts in both early help and statutory children services to ensure families are being effectively supported with timely and proportionate family support.

The roll out of safeguarding training to all staff and Elected Members continues and despite some gaps the extent to which the whole Council workforce understands and is demonstrably able to contribute to 'safeguarding being everyone's business' is commendable.

AS8 ↑	AMBER			RED	The number of adult pro completed in the quarte completed within 24 ho	er that were urs	The number of enquiries increased in 2017/18 compared to 2016/17, with enquiries to teams over	
Percentage of adult					Total number of adult procompleted in the period	rotection enquiries	26% higher than average in January 2018. This has meant that it has been more difficult to make thresholding decisions within 24 hours. We will	Alex Williams
protection referrals to Adult Services where decision is taken within 24 hours	63.70%	65%	65.27%	Ä	1,372		continue to monitor this and our proposed changes to safeguarding process will also reduce the number of referrals that need to go through the formal process.	

PI & desired direction	Result	Target	Performance	Comparison to	N – Nur D – Dend		Comments	Head of
of Travel	2017/18	2017/18	2016/17	2016/17	2017/18	2016/17	(Explanation and Actions)	Service
Measure 18 ↑	GREEN			GREEN	The number of adult p completed in the year within seven working	that were completed		
The percentage of adult protection enquiries completed within 7 days	91.91%	90%	89.66%	71	1,261 Total number of adult completed in the year			Alex Williams
, ,					The number of DoLS appropriated in 21 days	assessments	General demand on care management was higher	
AS9 ↑	AMBER			RED	completed in 21 days request. 1.051		during Q4 than Q3, with enquiries to teams over 26% higher than average in January 2018. This has	
The percentage of Deprivation of Liberty Safeguarding (DoLS) assessments completed in 21 days or less.	59.6%	60%	63.1%	Ä	The number of DoLS completed during the 1,762	assessments period 1,527	meant that it has been more difficult to complete assessments within the timescales. We will continue to monitor this and our new DoLS team is now in place which should have an impact on performance.	Alex Williams
AS10 ↑	GREEN			GREEN	Number of reviews of plans carried out within Adult Services	n the last year by		
Percentage of annual reviews of care and support plans completed in adult services	68.43%	65%	64.8%	7	4,040 Number of people who plans should have been Services 5,904			Alex Williams
AS11 ↓	GREEN			GREEN	Number of people age supported in the comr residential nursing car	nunity or in re during the year		
Rate of adults aged 65+ receiving care and support to meet their well-being needs per 1,000 population	111.25	108><113	112.05	7	5,253 Total population aged 47,220	•		Alex Williams
AS12 ↓	RED			GREEN	Number of people age the community or in re care during the year	esidential nursing	Performance did not meet the target, due to an improved recording of day services across Adult Services which indicated more people were	
Rate of adults aged 18-64 receiving care and support to meet their well-being needs per 1,000 population	12.99	9><11	14.60	7	1,948 Total population aged 149,958	18-64	receiving a service than we previously understood. In light of this new information, the original target	Alex Williams

PI & desired direction	Result	Target	Performance	Comparison to	N – Nun D – Dend		Comments	Head of
of Travel	2017/18	2017/18	2016/17	2016/17	2017/18	2016/17	(Explanation and Actions)	Service
AS13 ↑	GREEN			GREEN	Number of people age a carer's assessment.			
Number of carers (aged 18+) who received a carer's assessment in their own right during the year	655	600	539	71	D 1	539		Alex Williams
AS14 ↑	GREEN			GREEN	The number of people reablement who were or no care 6 months a reablement.	receiving less care fter the end of		
The percentage of people who have completed reablement who were receiving less care or no care 6 months after the end of reablement.	82.57%	75%	71.50%	71	526 The number of people reablement.	434 who have completed		Alex Williams
Measure 19 ↓	RED			RED	Total number of local a experiencing a delaye during the year for soc	d transfer of care cial care reasons	Performance has improved in Quarter 4, with DToC figures decreasing month on month until March.	
The rate of delayed transfers of care (DToC) for social care reasons per 1,000 population aged 75 or over	5.86	4	5.81	u	Total population aged 21,672	75+	However, the number of delayed transfers of care which peaked in August of last year has made it difficult to meet the projected target for the beginning of the year.	Alex Williams
AS15 ↑	RED			NEW PI	The number of statuto indicators for which pe improving	erformance is	We met the target for 7 of the 9 statutory indicators (including PAMs). In relation to the ones that were	
Percentage of all statutory indicators for Adult Services that have maintained or improved performance from the previous year.	78%	85%	-		7 The number of statuto indicators	ry performance	missed, this was due to the high level of delayed transfers of care in August last year as well as an unexpected increase in the number of people who previously had a package of care before entering our reablement service.	Alex Williams
SUSC5↑	GREEN			GREEN	The number of introdu recorded in the Local addatabase			
Number of new requests for local area co-ordination	259	240	229	71	259 D	229		Alex Williams

PI & desired direction	Result	Target	Performance	Comparison to	N – Numerator D – Denominator		Comments	Head of
of Travel	2017/18	2017/18	2016/17	2016/17	2017/18	2016/17	(Explanation and Actions)	Service
CIP3 ↑	RED			RED	The number of referra completed the 16 wee reached the 12 month financial year who rep active.	k scheme and have point within the ort they are still	Staff shortages of almost 50% at the beginning of the year followed by recruitment and necessary	
The number of GP Referrals still engaging in physical activity after 12 months and indicating their health has improved	158	176	176	ä	158 D 1		training/upskilling periods meant that full team delivery was delayed until September 2017. The team worked hard to overcome these issues and achieve the reported end of year results.	Tracey McNulty
CFS14 ↑	AMBER			RED	The number of decision for care and support refamily Services which 24hrs from receipt of the control of the co	eceived by Child and n are taken within referral.		
The percentage of decisions about a referral for care and support received by Child and Family Services which are taken within 24 hrs from receipt of referral	99.94%	100%	100%	ä	1,755 The number of referra support received by C Services in the period 1,756	ls for care and hild and Family	One decision was not made on time. We understand the reasons behInd this and have put in measures to stop it reoccurring.	Julie Thomas
C ₱\$16 ↑	RED			RED	The number of initial of held within 10 working child protection confered 392	days of the intital	Although performance did improve in Q4, an	
The percentage of initial core group meetings held within 10 working days of the initial child protection conference	88.89%	95%	90.13%	ä	The number of initial of conferences held in the outcome was registra 441	e period where the	increase in the volume of work in 2017/18 affected end of year performance and improvement compared to last year	Julie Thomas
CFS18↓	RED			RED	The number of childre of period		The numbers of looked after children have risen across Wales in 2017/18. Significant work has been	
The number of children looked after (LAC) per 10,000 of the 0-17 Swansea population.	111.00	90><102	102.28	ä	522 Total population aged 47,026		undertaken to better understand the reasons that more children have entered care this year. The underlying themes in Swansea have been a number of large sibling groups becoming looked after in Q4 and a spike in babies admitted at birth. The focus moving forward will be on children at the edge of care and realignment of the Panel process for admission and permanence planning and on timely family support.	Julie Thomas

PI & desired direction	Result	Target	Performance	Comparison to	N – Nun D – Dend		Comments	Head of
of Travel	2017/18	2017/18	2016/17	2016/17	2017/18	2016/17	(Explanation and Actions)	Service
CFS19 ↓	AMBER			RED	The number of childre of period	n on the CPR at end	Although the range target was narrowly exceeded	
The number of children on the Local Authority's Child Protection Register (CPR) per 10,000 of the 0-17 Swansea population.	54.01	45><52	53.59	ä	254 Total population aged 47,026	0-17.	and performance compared to last year was affected, the number of children on the Child Protection Register increased by 2 compared to last year	Julie Thomas
CFS20 ↓	GREEN			GREEN	The number of childre support at end of perio			
The number of children in need of care and support (CINCS) per 10,000 of the 0-17 Swansea population.	192.02	190><205	211.59	71	903 Total population aged 47,026	47,026	Numbers of children in need of care and support continue to decline towards target.	Julie Thomas
CFS21 ↑ Percentage of all statutory indicators for Child & Family Setvices that have maintained or improved performance from the previous year.	RED 40.00%	80%	-	NEW PI	The number of statuto Services performance maintained performan performance in the cal 2 The number of indicate set	measures that have ce or improved culation period.	This result will change as we add more indicators. Unfortunately at the time of completion, not all indicators were available for inclusion. We will update as soon as these become available.	Julie Thomas
Measure 24 ↑	RED			RED	Number of assessmer completed during the that were completed widays from the point of	calculation period vithin 42 working referral.	Changes from the SSWB(W) Act have added to the pressures faced by the service. In addition to this we have undertaken a number of service developments over the last 12 months including the	Julie Thomas
The percentage of assessments completed for children within statutory timescales	72.38%	90%	82.39%	u	The number of assess children in the calculate 1,300	ion period	Supported Care Planning re-design. The development of a performance hub as part of the redesign will improve performance in this area going forward.	Julie Thomas

PI & desired direction	Result	Target	Performance	Comparison to	N – Nur D – Dend		Comments	Head of
of Travel	2017/18	2017/18	2016/17	2016/17	2017/18	2016/17	(Explanation and Actions)	Service
Measure 28 ↔	No RAG				The sum of the length had been on the CPR from the CPR in the p	if they were removed		
The average length of time for all children who were on	208.5	100><300	231	DECREASING	92,150 The number of childre from the CPR in the p			Julie Thomas
the Child Protection Register (CPR) during the year					442	356		
SAFE8b ↑	RED			GREEN	Number of elected me received training in sa vulnerable people	feguarding	Since the local elections in May 2017, a programme	
The percentage of elected members who have completed safeguarding training	81.9%	100%	77.8%	71	59 Number of Elected Me 72	embers	of training alongside e-learning has been delivered to Elected Members. The programme will continue into 2018/19 to ensure all Councillors are trained.	Sarah Caulkin
SAFE27 ↑	RED			NEW PI	Number of employees based staff) who have mandatory formal corp 737	completed the porate training	The project trained 737 staff against a target of	
Tall number of staff who have completed the completed the comporate mandatory safeguarding awareness training	737	1000	-		D 1		1,000 for 2017/18. The project continues to drive take-up by identifying champions and trainers to roll out face-to-face sessions and support in 2018/19.	Sarah Caulkin

PI & desired direction	Result	Target	Performance	Comparison to		merator ominator	Comments	Head of
of Travel	2017/18	2017/18	2016/17	2016/17	2017/18	2016/17	(Explanation and Actions)	Service

Priority 2: Education and Skills

Priority Lead's Overview

The performance indicator results demonstrate an improving picture overall with improvements on the previous year's results for the expected outcomes at foundation phase, key stage 2 and key stage 3. Despite an increase in percentages to the previous year, some targets have been missed and there continues to be work to support schools on accurate teacher assessment and ensure that pupils are well within the level of performance required. There is a disparity between targets and outputs in key stage 4 indicators. Targets were difficult to predict due to the significant changes to qualifications and the loss of key skills counting towards these indicators. However, Swansea's performance was above the expected benchmark level and results should not be compared with previous years as performance across Wales declined.

The rate of improvement has slowed across the national tests. Welsh Government have clearly stated that these tests should be used diagnostically rather that as an accountability measure and schools are now taking this on board.

The Partneriaeth Sgiliau Abertawe/Swansea Skills Partnership (PSA) is being launched in the summer term of 2018 and will comprise membership from all education sectors in the authority. The aim of this partnership will work towards a number of steps to meet the wellbeing objectives in the corporate plan including ensuring that the skills and qualifications that children and young people attain meet the longer term aspirations of the city, including those that will arise from the Swansea Bay City Deal. Attendance continues to be closely monitored due to the importance of children and young people attending school regularly to achieve the skills and qualifications they need. The highest ever results for Swansea were achieved in the 2016-2017 academic year, however the challenging targets were not realised. Further challenge will be required to ensure

high levels of attendance across schools.

Tele level of children becoming NEET was unchanged from the previous year. The Cynnydd project continues to support children who are at risk of becoming NEET, providing taffored interventions to individual pupils in key stages 3 and 4 to prevent them from becoming disengaged from learning.

BBMA4 ↑

GREEN

NEW PI

The number of persons commencing employment with CCS as apprentices or trainees during the period

Apprentices bips = number of persons commencing employment with CCS as apprentices or trainees during the period

Apprentices bips = number of persons commencing employment with CCS as apprentices or trainees during the period

Apprentices bips = number of persons commencing employment with CCS as apprentices or trainees during the period

Apprentices bips = number of persons commencing employment with CCS as apprentices or trainees during the period

Apprentices bips = number of persons commencing employment with CCS as apprentices or trainees during the period

BBMA4 ↑	GREEN			NEW PI	employment with CCS trainees during the pe			
Apprenticeships – number of apprenticeship or trainee starts in the Council in 2017/18	34	25	-		D 1	N/A		Phil Holmes
EDU016a ↑	AMBER			GREEN	Number of sessions a of statutory school ag		Data relates to Academic Year 2016/17	
					5,833,217	5,696,420	Increased target missed, however ranked 8th in	
Percentage of pupil					Number of sessions p primary school pupils		2017 in Wales and the highest ever for Swansea. Swansea most improved in Wales over 5 years. A	Nick Williams
attendance in primary schools	95.05%	95.2%	94.88%	71	6,137,044	6,003,628	few schools' attendance figures have affected performance. As a result greater challenge will be required to ensure high levels of attendance. Admin note- WG data is shown	NICK WIIIIAITIS

PI & desired direction	Result	Target	Performance	Comparison to	N – Nur D – Deno		Comments	Head of
of Travel	2017/18	2017/18	2016/17	2016/17	2017/18	2016/17	(Explanation and Actions)	Service
EDU016b ↑	AMBER			GREEN	Number of sessions a of statutory school ago schools	e in secondary	Data relates to Academic Year 2016/17	
Percentage of pupil attendance in secondary schools	94.34%	94.5%	94.33%	71	3,532,553 Number of sessions p secondary school pup school age 3,744,431	ossible for all ils of a statutory 3,797,462	Increased target missed, however ranked 7th in 2017 and remains highest ever for Swansea. Swansea third most improved in Wales over 5 years. Although close to the target, performance in a few schools could be better and this will be examined and challenged further. Admin note- WG data is shown	Nick Williams
EDCP28↑	AMBER			RED	At Foundation Phase, achieving at least outo assessment of Langua Communication skills	come 5 in age, Literacy and		
At Foundation Phase (age 7): Percentage of pupils achieving at least outcome 5 (the expected level) in teacher assessment of Language, Literacy and Communication skills in ENGLISH	85.4%	88.0%	85.6%	7	1,919 All pupils in the end of Year 2 cohort who we English 2,247	Foundation Phase	During the last 3 years, there has been an emphasis on accurate teacher assessment, which is reflected in the results	Nick Williams
EDCP29 ↑ At Foundation Phase (age 7): Percentage of pupils	GREEN			GREEN	At Foundation Phase, achieving at least outo assessment of Langua Communication skills 393 All pupils in the end of Year 2 cohort who we	come 5 in teacher age, Literacy and in Welsh 369 Foundation Phase		Nick Williams
achieving at least outcome 5 (the expected level) in teacher assessment of Language, Literacy and Communication skills in WELSH	93.8%	92.5%	92.0%	7	in Swansea 419	401		NICK WIIIIAITIS
EDCP30 ↑	AMBER			GREEN	At the end of Key Stag pupils achieving at lea assessment of ENGLI	st level 4 in teacher SH in Swansea	An increase of 2% compared to the previous year and continues an increasing trend. Ranked 17th.	
At the end of Key Stage 2 (age 11): Percentage of pupils achieving at least level 4 (the expected level) in teacher assessment of ENGLISH	91.5%	92.0%	90.0%	71	2,337 All pupils in the end of who were assessed in 2,555	English in Swansea	Although the performance has improved there has been greater emphasis on more accurate teacher assessment. As a result teachers have been supported to ensure that pupils are well within the level of performance required.	Nick Williams

PI & desired direction	Result	Target	Performance	Comparison to	N – Nur D – Dend		Comments	Head of
of Travel	2017/18	2017/18	2016/17	2016/17	2017/18	2016/17	(Explanation and Actions)	Service
EDCP31 ↑	GREEN			GREEN	At the end of Key Stag pupils achieving at lea assessment of WELS Swansea	st level 4 in teacher If irst language in		
At the end of Key Stage 2 (age 11): Percentage of pupils achieving at least level 4 (the expected level) in teacher assessment of WELSH first language.	95.3%	93.5%	93.2%	71	328 All pupils in the end of who were assessed in language in Swansea 344	Welsh first		Nick Williams
EDCP32↑	AMBER			RED	ENGLISH National Re 2 - 9 (ages 7-14) coml achieving standardise	oined: pupils d score of at least 85		
National Reading Test for Years 2 - 9 (ages 7-14) combined: pupils achieving a standardised score of at least 85 in ENGLISH Reading	85.7%	86.4%	86.3%	ä	17,169 All pupils in Years 2- 9 the National Reading Swansea 20,023	(ages 7-14) who sat Test in English in	Ranked 4th in 2017. Welsh Government have clearly stated that these tests should be used diagnostically rather that as an accountability measure and schools are now taking this on board	Nick Williams
EDCP33 ↑	GREEN			GREEN	WELSH National Rea - 9 combined: pupils a standardised score of	chieving		
National Reading Test for Years 2 - 9 combined: pupils achieving a standardised score of at least 85 in WELSH Reading	86.8%	86.0%	85.9%		2,379 All pupils in Years 2- 9 National Reading Tes Swansea 2,740			Nick Williams
EDCP34↑	AMBER			RED	Numeracy - Procedura 9 combined: pupils ac score of at least 85	hieving standardised		
National Numeracy - Procedural - Test for Years 2 - 9 combined: pupils achieving a standardised score of at least 85	86.6%	87.4%	87.3%	Ŋ	17,840 All pupils in Years 2- 9 National Numeracy - F Swansea 20,598	who sat the	Ranked 5th in 2017. Welsh Government have clearly stated that these tests should be used diagnostically rather that as an accountability measure and schools are now taking this on board	Nick Williams

PI & desired direction	Result	Target	Performance	Comparison to	N – Nur D – Dend		Comments	Head of
of Travel	2017/18	2017/18	2016/17	2016/17	2017/18	2016/17	(Explanation and Actions)	Service
EDCP35↑	AMBER			RED	Numeracy - Reasonin 9 combined: pupils ac score of at least 85	hieving standardised		
National Numeracy - Reasoning - Test for Years 2 - 9 combined: pupils achieving a standardised score of at least 85	87.1%	88.1%	88.0%	Ä	17,946 All pupils in Years 2- National Numeracy - I Swansea 20,598	who sat the	Ranked 7th in 2017. Welsh Government have clearly stated that these tests should be used diagnostically rather that as an accountability measure and schools are now taking this on board	Nick Williams
EDU017 ↑	RED			RED	Number of of pupils in by the authority in the achieving 5 or more GC or the vocational ed English or Welsh (firs mathematics	previous summer CSEs at grades A*- uivalent, including language) and	Result cannot be compared to previous years due to changes in the curriculum and performance measures. Ranked 7th in 2017. This sharp decline	
Percentage of pupils in schools maintained by the authority in the previous summer achieving 5 or more Goses at grades A*-C or the vocational equivalent, including English or Welsh and mathematics	57.81%	64.5%	65.86%	¥	1,391 All pupils taught in yemaintained by the aut 2,406	ar 11 in schools		Nick Williams
EDCP36 ↑ Percentage of students in year 11 educated other than	No RAG			NEW PI	The number of year 1 attaining the level 1 th year 11 13 The number of year 1	reshold at the end of N/A	New PI introduced for 2017/18 onwards. Data being	Nick Williams
at school (EOTAS) attaining the level 1 threshold at the end of key stage 4.	26.53%	N/A	-		49	N/A	baselined, with targets to be set for 2018/19.	
EDCP37↑	No RAG				The number of year 1 level 2 qualifications i and science subjects 1,474	n both mathematics		
Percentage of students in year 11 attaining level 2 qualifications in both mathematics and science subjects at the end of key stage 4.	61.26%	N/A	-		The number of year 1 2,406	1 students	New PI introduced for 2017/18 onwards. Data being baselined, with targets to be set for 2018/19.	Nick Williams

PI & desired direction	Result	Target	Performance	Comparison to	N – Nur D – Dend	merator ominator	Comments	Head of
of Travel	2017/18	2017/18	2016/17	2016/17	2017/18	2016/17	(Explanation and Actions)	Service
EDCP38↑	No RAG				The number of second who live in areas class 20% most deprived of attaining the level 2 in the end of year 11	sed as being in the all areas in Wales		
Percentage of students in year 11 who live in areas classed as being in the 20% most deprived of all areas in Wales attaining the level 2 inclusive measure at the end of key stage 4.	40.74%	N/A	-		The number of studer classed as being in the of all areas in Wales secondary schools	e 20% most deprived	New PI introduced for 2017/18 onwards. Data being baselined, with targets to be set for 2018/19.	Nick Williams
Percentage of students in year 11 who have been indentified as being in local authority care (LAC) at any time during their time in secondary school attaining the level 2 inclusive measure at the end of key stage 4.	No RAG 17.86%	N/A	-	NEW PI	The number of second who have been LAC a secondary school attainclusive measure at the secondary school attainclusive measure at the secondary school school school secondary school school secondary school school secondary school school school secondary school s	at any time whilst in ining the level 2 he end of year 11 N/A ts who have been t in secondary school	baselined, with targets to be set for 2018/19.	Nick Williams
Percentage of pupils in receipt of free school meals (FSM) in schools maintained by the authority in the previous summer achieving 5 or more GCSEs at grades A*-C or the vocational equivalent, including English or Welsh and mathematics	RED 30.79%	39.0%	39.14%	RED 3	Number of pupils in reschools maintained by previous summer ach GCSEs at grades A*-equivalent, including I language) and mather 137 All pupils in receipt of 11 in schools maintain 445	r the authority in the leving 5 or more C or the vocational English or Welsh (first matics 146 FSM taught in year ned by the authority 373	33% gap between FSM and non-FSM in 2017. The sharp decline in performance was difficult to predict as new qualifications were introduced in Wales in	Nick Williams

PI & desired direction	Result	Target	Performance	Comparison to	N – Nur D – Dend		Comments	Head of
of Travel	2017/18	2017/18	2016/17	2016/17	2017/18	2016/17	(Explanation and Actions)	Service
EDCP18d ↑	AMBER				Pupils known to be No Employment or Traini			
Young people known to be NOT in Education, Employment and Training (NEET)	2.1%	2.1%	-		52 All Pupils in Year 11 c 2,419	ohort in Swansea	The change in children becoming NEET was very small compared to the previous year	Nick Williams
POV07 ↑	GREEN				Number of person we employment undertak			
Number of training weeks for new entrant employees achieved through community benefit clauses	2 371	1,500	-		2,371 D	N/A		Phil Holmes

PI & desired direction	Result	Target	Performance	Comparison to	N – Nur D – Dend		Comments	Head of
of Travel	2017/18	2017/18	2016/17	2016/17	2017/18	2016/17	(Explanation and Actions)	Service

Priority 3: Economy and Infrastructure

Priority Lead's Overview

Performance shows that we have achieved our targets against the vast majority of key indicators and we are therefore making solid progress in delivering our objectives. The challenge now will be to maintain and improve on this into 2018/19. In particular, significant additional commercial floor space has been delivered via the Vibrant & Viable Places funded schemes with public and private sector partners across the City Centre. Over 2300 Training and employment person weeks have being created by the Council's Beyond Bricks & Mortar scheme for the unemployed and economically inactive. The percentage of all Planning Applications determined within 8 weeks is above target at just over 87%, and so is the percentage of major applications approved at 93%. Unfortunately the number of new housing units created in Swansea City Centre (as a result of V&VP Realising the Potential funding) has missed target by approximately 20% due to the delay of one scheme, 15-20 Castle Street. However, encouragingly this scheme is now on site, and when completed in early 2019, this will deliver an additional 22 units, meaning our target will be actually be achieved, albeit belatedly. Delayed commencement of property projects on site has also affected our indicator that measures the value of inward investment on land owned by the council, where a value of £26m was achieved against a target of £35m. Again, these delayed schemes will feature in 2018/19 and so their contribution to Swansea's regeneration is only delayed, not lost.

Looking at some of the major priorities, the selected operator for the Arena project, ATG, have now signed the legal agreement and a launch event has been held in London. At the end of 2017/18, procurement of the primary contractor for Digital Square & Arena continued and several shortlisted contractors bid on Pre-Qualification Questionnaire responses. Meanwhile, RIBA Stage 3 designs are progressing well and enabling works are set to start on site August 2018, with the main works commencing early in the New Year. Following the acceptance of the WEFO £4m funding offer, the Kingsway infrastructure project progresses on site with the appointment of Dawnus. Alun Griffiths Construction has also been appointed to undertake demolition of 2 properties on Oxford Street to form the new link with The Kingsway as part of the Employment Hub development. These works will be commencing on site imminently. WSP have been appointed as multi-disciplinary consultant to the review proposals (phase 1) for the Employment Hub with a view to development of the project. A digital services consultant has also been appointed to advise on the digital technology aspects of the project.

The Local Development Plan Inquiry is well advanced and will be completed in June with LDP adoption envisaged before the end of 2018. Work also continues to progress other key objectives to transform our Economy & Infrastructure, such as Hafod Copperworks where detailed design stage is progressing. Heads of terms are to be reported to Cabinet for Penderyn and Skyline next month. £46m has now been spent in helping to bring Council properties up to the Welsh Housing Quality Standard. The first phase of the More Homes project, delivering new Council properties in Colliers Way is now complete and tenants have now moved into the new passivhaus properties.

This period also included us undertaking a series of consultation events to reformulate our plans for the role of culture in delivering the Corporate Priority, following a high profile campaign during our bid for the UK City of Culture, where Swansea was the only Welsh city and one of only five cities in the UK to reach the shortlist. Momentum and ambition was maintained by the announcement of high profile events such as Little Mix and The Killers booking the Liberty Stadium and Singleton Park as the location for one of only four UK wide BBC Music's Biggest Weekend events.

BBMA1 ↑	GREEN			Number of projects with both social clauses and Beyond Bricks & Morta their contracts.		
Number of projects that include community benefit clauses	19	16	-	19 D	N/A N/A	Phil Holmes

PI & desired direction	Result	Target	Performance	Comparison to	N – Nur D – Deno		Comments	Head of
of Travel	2017/18	2017/18	2016/17	2016/17	2017/18	2016/17	(Explanation and Actions)	Service
EC2↑	GREEN			GREEN	Total number of major economic imperative t			
The percentage of all major applications with an economic imperative that are approved	93%	85%	91%	71	25 Total number of major determined in the qua			Phil Holmes
EC3↑	GREEN			GREEN	Amount of commercia by sq m within the city			
Amount of commercial floorspace created within the City Centre to accommodate job creation	11,802m²	9,810m²	6,647m²	71	11,802m²	6,647m² 1		Phil Holmes
EC4↑	RED			GREEN	Additional number of r completed within Swa through Vibrant and V	nsea City Centre iable Places	One scheme remaining on site at 15-20 Castle Street due to delays in starting, this will deliver the remaining 22 units. The regearing of the leasehold	
Number of new housing units created in Swansea City Control as a result of Vibrant & Viable Places funding	80 units	102 units	54 units	71	D 1	1	title is still ongoing which is due to be completed in May/June 2018. The new lease will unlock various covenants imposed on the current sub-underlease. Estimated new completion date early 2019	Phil Holmes
EP28 ↑	GREEN			GREEN	The total number of pl determined during the	year within 8 weeks		
The percentage of all planning applications determined within 8 weeks	86.09%	80%	85.94%	71	1,653 The total number of pl determined during the 1,920			Phil Holmes
WMT009b ↑	GREEN			GREEN	Total tonnage of local waste prepared for re	use and/or recycled	As agreed due to time constraints in compiling and	
The percentage of municipal waste collected and prepared for reuse and/or recycled	64.01%	60%	63.70%	7	71,123 The tonnage of munic by the local authority 111,104	pal waste collected	getting validation of the data required the figures quoted are one quarter behind. Therefore the figures provided are for Q4 2016/17 and Q1-Q3 2017/18 To enable a full year of figures. Admin note - Revised 2016/17 data via WG	Chris Howell

PI & desired direction	Result	Target	Performance	Comparison to	N – Nur D – Dend		Comments	Head of
of Travel	2017/18	2017/18	2016/17	2016/17	2017/18	2016/17	(Explanation and Actions)	Service
ESD1↑	RED			GREEN	Value of inward invest property-based project authority owns some adjoining land which ft £26.0m	ts where the or all of the land (or acilitates the	Deferred commencement on site of St Davids Phase1, Hafod copper works, Mariner street, Digital village and Kingsway infrastructure projects. A number of external factors have influenced the	
Value of inward investment related to property-based projects where the authority owns some or all of the land (or adjoining land which facilitates the development)	£26.0m	£35.0m	£18.2m	71	D 1	1	delivery of these projects including funding and risk exposure at Mariner street, technical and design issues with Hafod and the Kingsway schemes. Swansea Central has benefited from the additional time in improving the scheme design and securing a major anchor tenant in the Ambassador Theatre Group for the operation of the Arena	Phil Holmes
CTT4↑	GREEN			GREEN	Tourism - The total ed Tourism to Swansea (£417.85m	£m)	This years increase can be attributed to a successfully executed campaign for the Year of	
Townism - total economic impact of Tourism to Swansea (£m)	£417.85m	£410m	£400.37m	71	D 1	1	Legends. This private and public sector campaign focussed on legendary adventures and targeted our key markets in Bristol, Midlands, London and the North West of England. Our Events programme, which covers most of the year gave visitors reasons to visit and ranged from major concerts at the Liberty Stadium through to the headline event of the summer, the Wales Airshow. we are very optimistic for 2018	Tracey McNulty
EEF002 ↑	GREEN				The reduction in the a dioxide emissions in t public building stock be year and the current y	ne non-domestic etween the previous ear (Tonnes)		
Measurement of carbon reduction across all Swansea Council public building portfolio (%)	7.4%	3%	-		1,978 The amount of carbon the non-domestic pub the previous year (Tor 26,683)	ic building stock in		Phil Holmes

PI & desired direction	Result	Target	Performance	Comparison to		merator ominator	Comments	Head of
of Travel	2017/18	2017/18	2016/17	2016/17	2017/18	2016/17	(Explanation and Actions)	Service

Priority 4: Tackling Poverty

Priority Lead's Overview

The performance indicators demonstrate some of the supporting factors enabling the Council to tackle poverty (Corporate Priority) and move people towards prosperity. In terms of delivering the "Steps to meet the Well-being Objectives" in the Corporate Plan for Tackling Poverty 17-22 we are:

- Implementing the revised Poverty Strategy to empower local people, change cultures to emphasise tackling poverty is everyone's business and target resources to maximise access to opportunity and prosperity.
- Working with our Health partners to ensure that, through our Early Years Strategy, children in their early years and at Foundation Phase achieve their expected language, emotional, social and cognitive development and are ready for learning and for school.
- Through our Youth Progression Framework, ensuring that young people are able to access employment, education or training after reaching 16 years of age.
- Helping to address the impacts of Welfare reform, such as supporting people to claim the full benefits they are entitled to so that they are able to maximise their income.
- Investing to improve housing and build more energy efficient Council homes and affordable housing to help meet housing need, reduce fuel bills, regenerate estates and bring wider economic and employment benefits.
- Preventing homelessness and support people to maintain their tenancies to help maintain stability and security for families, safeguard health and well-being and prevent social exclusion.
- 農ploring creating our own energy venture to provide low-cost energy to homes helping to tackle high domestic fuel bills and fuel poverty.
- Զարроrting tackling climate change and help eradicate fuel poverty and boost economic development through the Arbed scheme and energy efficiency measures in social hoներով։
- Exploring tax relief and support for food bank locations and encourage businesses to reduce food waste by supplying goods to local food banks, whilst exploring sustainable options for reducing food poverty.
- Piloting 30 hours of free childcare in conjunction with the Welsh Government; evaluating the impact on poverty and working to ensure every community has a reliable, affordable and quality bus service to help reduce barriers to employment.
- Supporting individuals to overcome their barriers to employment through our person-centred employability approach, Swansea Working
- Helping Swansea's poorest communities tackle poverty by accessing arts, culture and heritage in order to boost skills, confidence, self-esteem and aspiration.
- Implementing the Community Cohesion Delivery Plan to promote cohesive and inclusive communities in Swansea.

The only target in which we have seen a reduction in performance is in the percentage of people across Swansea who are satisfied or very satisfied with their local area as a place to live. The target was only narrowly missed the target and showed a decline in performance compared to last year, it remains strong at over 85%. We want to continue with our plans to involve local people more in setting local priorities and making decisions affecting their areas. This will be supported through implementing the Community Cohesion Delivery Plan to promote cohesive and inclusive communities in Swansea.

The SUSC indicators derived from surveys will be removed from the Corporate suite for 2018/19. The Council is investigating replacing the survey with an alternative that targets the intended audience with revised questions to establish community resilience / customer satisfaction with the Council & its services.

PI & desired direction	Result	Target	Performance	Comparison to	N – Nun D – Dend		Comments	Head of
of Travel	2017/18	2017/18	2016/17	2016/17	2017/18	2016/17	(Explanation and Actions)	Service
HBCT01a ↓	GREEN			GREEN	Sum in calendar days process all new HB cla			
Housing Benefit (HB) Speed of Processing: a) Average time for processing new claims.	16.2	16.5><19 days	16.52 days	71	84,384 Number of new HB cla 5,194	99,794 nims received 6,039		Ben Smith
HBCT01b ↓	GREEN			GREEN	Sum in calendar days process HB change in			
Housing Benefit Speed of Processing: b) Average time for processing notifications of change in circumstances.	4.4	4.5><7 days	4.49 days	71	229,487 Number of HB change decided 52,348	251,500 in circumstances 55,971		Ben Smith
HBCT02a ↓	AMBER			RED	Sum in calendar days process all new CTR o			
Council Tax Reduction (CTR) Speed of Processing: a) Everage time for processing new claims.	19.1	16.9><19 days	16.9 days	7	105,223 Number of new CTR o 5,513	laims received 6,332	Reductions in staffing and an increase in work generated by the DWP have resulted in an expected dip in performance. This will be monitored ongoing.	Ben Smith
HBCT02b ↓	GREEN			GREEN	Sum in calendar days process CTR change i			
Council Tax Reduction Speed of Processing: b) Average time for processing notifications of change in circumstances	3.2	3.6><7 days	3.6 days	21	256,623 Number of CTR chang decided 79,065	267,161 le in circumstances 73,461		Ben Smith
POV05 ↑	GREEN			GREEN	Amount of benefit incoincreased	me secured or	Since providing the figures for the 1st Qtr - 3rd Qtr	
The amount of welfare benefits raised through securing rights and entitlements by the Welfare Rights Team	£1,170,206	£800,000	£1,084,383	7	£1,170,206		more money has been raised that was not originally included in these periods. These have now increased by £9142.97 in Qtr 1, £6140.72 in Qtr 2 and £325.12 in Qtr 3.	Ben Smith

PI & desired direction	Result	Target	Performance	Comparison to	N – Nur D – Deno		Comments	Head of
of Travel	2017/18	2017/18	2016/17	2016/17	2017/18	2016/17	(Explanation and Actions)	Service
POV06↓	GREEN			GREEN	The number of days for in B&B accommodation children whose duty hold during the year	on by each family with as been accepted		
The average number of days all homeless families with children spent in Bed & Breakfast accommodation	1.50	3.8><6 days	3.8 days		Total number of home children whose duty h who have spent time i accommodation	as been accepted		Mark Wade
SUSC1 ↑	AMBER			RED	Number of people res and 'very satisfied' wit a place to live	h their local area as	Although people's satisfaction with their local area narrowly missed the target and showed a decline in	
Percentage of people across Swansea who are satisfied or very satisfied with their local area as a place to live	85.8%	86.6%	86.75%	R	Total number of responsation	ndents to the	performance compared to last year, it remains strong at over 85%. We want to continue with our plans to involve local people more in setting local priorities and making decisions affecting their areas.	N/A
Percentage of Swansea residents who agree or strongly agree that their local area is a place where people from different backgrounds get on well together	GREEN 81.0%	78%	82.40%	RED	1,001 Number of people res 'strongly agree' that th place where people fr backgrounds get on w 798 Total number of respondential	ponding 'agree' and eir local area is a om different ell together 885 Indents to the	The result has dipped compared to last year, although it is better than the target and remains good at 81%. We will continue our work with others to encourage inclusive and cohesive communities within Swansea.	N/A

PI & desired direction	Result	Target	Performance	Comparison to		merator ominator	Comments	Head of
of Travel	2017/18	2017/18	2016/17	2016/17	2017/18	2016/17	(Explanation and Actions)	Service

Priority 5: Transformation and Future Council

Lead Head of Service's Overview

The Council has embarked on some ambitious changes and projects this year to achieve both the well-being objectives articulated in the Corporate Plan and Sustainable Swansea - Fit for the Future goals.

A significant amount of channel shift to online services has been implemented this year, evidenced in the CUST2a and b indicators.

Fifteen of the seventeen planned commissioning reviews are now completed and in implementation, improving efficiency and effectiveness for Swansea residents and businesses and reducing the cost of Council services.

Training and development has been a key priority this year ensuring the Council has the workforce for the future, which is reflected in the WORK11 indicator. This started by articulating the vision and direction in the Organisational Development Strategy. Delivery of the implementation plan will continue to be a key focus for 2018-19 across a whole range of different initiatives.

The Council remains committed to improving its engagement with residents and businesses and will continue to prioritise development of a co-productive approach to changing, designing and delivering services during 2018-19. Community engagement and co-production is already being used including for the Services in the Community project and pilots. The Digital Strategy is reaching its third year of implementation with a significant amount of technology deployed to support new ways of working for staff and new online services for residents and businesses. In 2018-19 digital channels will continue to expand in order to grow public engagement.

The Council has restructured provision of Welsh Language services, bringing together a range of functions and aligning this with responsibilities for the Welsh Language Sendard. This will provide the building block to develop all languages in 2018-19. In addition, 126 Welsh Language training sessions were delivered during the year. In 2017-18 the Council launched a project to prepare for the new General Data Protection Regulation (GDPR) changes, reflected in the new indicator PROC11. New ways of weaking will continue to embed during 2018-19 when GDPR goes live.

Two areas of primary focus for 2018-19 reflect the two red indicators: Projects and controls to address sickness levels (CHR002) and delivery of General Fund Revenue savings and income (FINA6).

The CUST and SUSC indicators derived from surveys will be removed from the Corporate suite for 2018/19. The Council is investigating replacing the survey with an alternative that targets the intended audience with revised questions to establish community resilience / customer satisfaction with the Council & its service.

CHR002 ↓	RED		RED		Total number of worki sickness absence as	•	Note from Corporate Performance Team - Data quality under review	
					98,314	89,171		
					Average number of F		In an attempt to reduce sickness, the Authority is.	
The no. of working days / shifts per full time equivalent (FTE) local authority employee lost due to sickness absence	10.8 days	8 days	9.7 days	ע	9,101	,	a) Linking the current Management of Absence policy with other wellbeing policies and preventative/proactive initiatives b) Shortening the long term sickness process c) Utilising all trigger points in the Policy d) Ensuring all managers receive mandatory Employee Well-being training and receive refresher training as appropriate e) Discussing ways of reducing sickness with the Working Group with Trade Unions, Members and Officers.	Deb Yeates

PI & desired direction	Result	Target	Performance	Comparison to	-	merator ominator	Comments	Head of
of Travel	2017/18	2017/18	2016/17	2016/17	2017/18	2016/17	(Explanation and Actions)	Service
CUST2a ↑	GREEN			RED	Number of service-ba received on the Civica City & County of Swa 78,986	a payment system via nsea websites	Online payments decreased compared to 16/17 due to a change in how payments were recorded. The number of online payments as a proportion of the total payments taken via the council's finance	
Number of online payments received via City & County of Swansea websites	78,986	75,200	154,358	7	1	1	system has increased from 12% in 2016/17 to 14% in 2017/18. This reflects the increase in payment forms now available to the public, and that residents choosing this method is increasing. As a result of key projects, all payments integrate with back office systems.	Sarah Caulkin
CUST2b ↑	GREEN			GREEN	Number of forms comprocesses which are to 16,239	fully automated	In line with the Council's Digital First approach, face- to-face contact reduced by 84% compared to 2016/17 (378 in 17/18 down from 2430). Further forms to be linked to the back office in Q1 18/19	
Number of forms completed online for fully automated progesses ຜ ເວ ດ ບ	16,239	15,000	12,846	71	1	1	include litter, dog waste issues and public toilets (around 4000 requests every year in total). Most of these are phone calls, which means customers can be offered the choice to move online when this work is completed.	Sarah Caulkin
CUST5 ↑ Percentage of recent	GREEN			RED	Of those respondents with Swansea Counci the number of people were "satisfied" or "ve level of customer servage.	I in the last 6 months, responding they ery satisfied" with the vice received	The Council continues to implement its Customer strategies to maintain and improve customer satisfaction, including developing ways to involve residents in service design and delivery. Although	Sarah Caulkin
customers who were satisfied with level of customer service they received from Swansea Council	80.1%	80%	82.90%	7	Total number of responsible question 462	ondents to the	the trend shows a decline compared to last year, the Council has maintained performance against the target of 80%.	Sarati Caulkiii
CUST6 ↑	AMBER			RED	Number of people res "very satisfied" with C 642	ouncil services	Although people's satisfaction with Council services overall showed a decline in performance compared	
Percentage of Swansea residents satisfied or very satisfied with Council services overall.	64.3%	65%	67.77%	7	Total number of responses of the second seco	ondents to the	to last year, it remains strong at 64.3% and just below target. We want to continue to ensure that the services we provide our residents are fit for purpose and meet the needs of the people of Swansea.	Sarah Caulkin

PI & desired direction	Result	Target	Performance	Comparison to	N – Nun D – Deno		Comments	Head of
of Travel	2017/18	2017/18	2016/17	2016/17	2017/18	2016/17	(Explanation and Actions)	Service
FINA6 ↑	RED			RED	The forecast forward s and income achieved	or the year (£m)		
Percentage of identified forecast general fund revenue savings and income for the year compared to Council approved budget	67.49%	100%	85.76%	Ä	£12.639 Agreed original saving Council-approved bud £18.727	s set out in the get (£m).	Shortfall in performance entirely in line with reported adverse over spending all year to Cabinet. Stronger still performance/delivery monitoring tool for CMT being used for 2018-19.	Ben Smith
PROC11 ↓	GREEN			GREEN	The number of data br during the period whic requirement of self-ref	n had determined the		
Number of breaches received during the period which had determined the requirement of self-referral to the Information Commissioner's Office (ICO)	0	0	1	71	0 D		This is a new indicator as part of the Council's readiness for the new General Data Protection Regulation (GDPR).	Sarah Caulkin
PSESC2 ↑ OPECENTAGE OF PEOPLE ACTOSS Swansea who agree or strongly agree they can influence decisions affecting their neighbourhood	GREEN 33.8%	33><50%	34.54%	RED	Number of people res 'strongly agree' that the decisions affecting the 324 Total number of respon question 960	ey can influence ir neighbourhood 364 Indents to the	Although the result has declined compared to last year's performance, the annual target has been bettered. The Council is strongly committed to involving people more in Council decision making and in enabling community action and is developing a co-production strategy that will help facilitate this when implemented.	N/A
WORK11 ↑ Percentage of staff satisfied with the support they have to develop their skills and learn new things	GREEN 72.5%	69%	71.38%	GREEN	Number of staff respondstrongly agree to: How with the support they hoskills and learn new the 1,581 Total number of respond question 2,182	v satisfied are they ave to develop their ings? 1,342		Deb Yeates

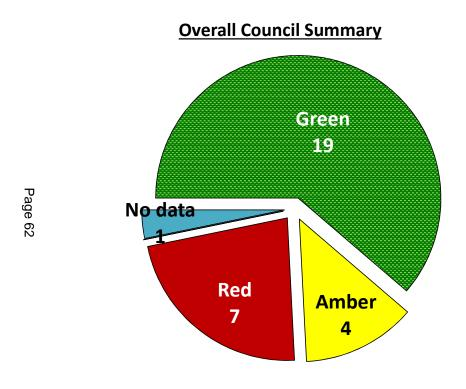
PI & desired direction	Result	Target	Performance	Comparison to	N – Nur D – Dend		Comments	Head of
of Travel	2017/18	2017/18	2016/17	2016/17	2017/18	2016/17	(Explanation and Actions)	Service
IT10 ↑	GREEN			GREEN	The number of individ complete one or more Swansea Online prog training and support ir	sessions of the Get amme of digital financial year	Target has been exceeded by 13%. Reduced failure to attend rate by cautious overbooking plus reminders by text and phone - down from an historic	
The number of beneficiaries who have attended the "Get Swansea online" programme	469	415	415	71	469 D	1	high of over 40% and then 24% in early 2017, to an average of 16% for the year, and a low of 9% in March 18. During 2017/18 Swansea achieved a low likelihood of digital exclusion rating and has improved from medium risk in 2015. Courses are now offered to refugees which started during Q4, with 11 more refugees booked on already for Q1 in 2018/19.	Sarah Caulkin

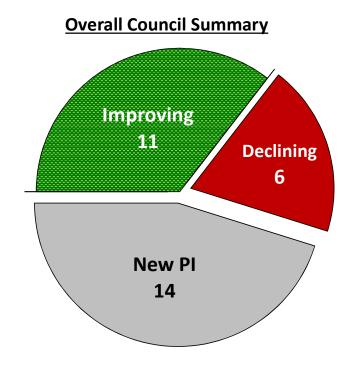
PI & desired direction	Result	Target	Performance	Comparison to	N – Nui D – Dend	merator ominator	Comments	Head of
of Travel	2017/18	2017/18	2016/17	2016/17	2017/18	2016/17	(Explanation and Actions)	Service

Public Accountability Measures (PAM's)

Corporate Performance against Target

Corporate Performance compared to Previous Year





PAM001 ↓ (CHR002)	RED			RED	Total number of working days/shifts los sickness absence as FTE.	In an attempt to reduce sickness, the Authority is. a) Linking the current Management of Absence	
The number of working days/shifts per full time equivalent lost due to sickness absence	10.8 days	8 days	9.7 days	¥	Average number of FTE employees	policy with other wellbeing policies and preventative/proactive initiatives b) Shortening the long term sickness process c) Utilising all trigger points in the Policy d) Ensuring all managers receive mandatory Employee Well-being training and receive refresher training as appropriate e) Discussing ways of reducing sickness with the Working Group with Trade Unions, Members and Officers.	Deb Yeates

PI & desired direction	Result	Target	Performance	Comparison to	N – Nur D – Deno		Comments	Head of
of Travel	2017/18	2017/18	2016/17	2016/17	2017/18	2016/17	(Explanation and Actions)	Service
PAM002 ↑	-			NEW PI	N		National Survey for Wales, Welsh Government	
Percentage of people that agree their local council provides high quality services	-		-		D		Note: The inclusion of this measure is subject to the data being published by Welsh Government.	
PAM003 ↑	AMBER			NEW PI	Number of pupils achi outcome at the end of Phase	the Foundation	Ranked 19th in 2017. The Foundation Phase Co- ordinator is working with schools on Foundation	
	AMBLIX			INEW III	2280		Phase assessment. Support will be given to	
					Number of pupils in th Foundation Phase		teachers new to Reception next year. Presentations have been given to schools on Foundation Phase	
Percentage of pupils achieving the expected outcome at the end of the Foundation Phase	85.52%	87.2%	-		2,666	N/A	findings and further support will be given. During the last 3 years there has been greater emphasis on teacher assessment to ensure that only those pupils that best fit the indicator criteria are awarded the foundation phase outcome indicator.	Nick Williams
P&M004 ↑					The number of pupils of Key Stage 2 achiev	ing the Core Subject		
(Ē∰DU003)	GREEN			GREEN	Indicator, as determine Assessment			
Percentage of pupils					2,288 The total number of pu	2,202		Nick Williams
assessed at the end of Key Stage 2, in schools	89.55%	89%	88.2%	71	end of Key Stage 2, in by the local authority			INICK VVIIIIAITIS
maintained by the LA, achieving the Core Subject Indicator	0010070	3070	00.270	**	2,555	2,498		
PAM005 ↑					The number of pupils of Key Stage 3 achiev	ing the Core Subject		
(EDU004)	GREEN			GREEN	Indicator, as determine Assessment			
Percentage of pupils assessed at the end of Key					2,147 D	2,013		Nick Williams
Stage 3, in schools maintained by the LA, achieving the Core Subject Indicator	88.21%	86.5%	86.32%	71	2,434	2,332		THE WINGING

PI & desired direction	Result	Target	Performance	Comparison to	N – Nur D – Dend		Comments	Head of
of Travel	2017/18	2017/18	2016/17	2016/17	2017/18	2016/17	(Explanation and Actions)	Service
PAM006 ↑ (EDU017)	RED			RED	Number of of pupils in or more GCSEs at gra vocational equivalent, Welsh (first language	including English or and mathematics	Result cannot be compared to previous years due to changes in the curriculum and performance measures. Ranked 7th in 2017. This sharp decline	
Percentage of pupils in schools maintained by the authority in the previous summer achieving 5 or more GCSEs at grades A*-C or the vocational equivalent, including English or Welsh	57.81%	64.5%	65.86%	7	1,391 All pupils taught in yemaintained by the aut 2,406		in performance was below the national decline in performance seen in 2017 with the introduction of new GCSE qualifications.	Nick Williams
and mathematics PAM007 ↑					Total number of sessi		Admin note - Revised 2016/17 data via WG	
(EDU016a)	AMBER			GREEN	pupils in primary scho 5,833,217		Increased target missed, however ranked 8th in 2017 and highest ever for Swansea. Swansea most	
Percentage of pupil attendance in primary schools ນ	95.05%	95.20%	94.88%	71	Total number of sessi pupils 6,137,044	ons possible for all	improved in Wales over 5 years. A few schools' attendance figures have affected performance. As a result greater challenge will be required to ensure high levels of attendance.	Nick Williams
PAM008 ↑ (EDU016a)	AMBER				The total number of seall pupils in secondary Y12 and 13 - sixth form 3,532,553	schools [excludes	Increased target missed, however ranked 7th in 2017 and remains highest ever for Swansea.	
Percentage of pupil attendance in secondary schools	94.34%	94.50%	94.33%	71	The total number of seall pupils [excludes Yaform]	essions possible for 2 and 13 - sixth	Swansea third most improved in Wales over 5 years. Although close to the target, performance in a few schools could be better and this will be examined and challenged further.	Nick Williams
PAM009 ↓ (EDCP18d)	AMBER			NEW PI	Pupils known to be No Employment or Traini			
Young people known to be NOT in Education, Employment and Training (NEET) [at 16, on leaving formal education]	2.15%	2.1%	-		52 All Pupils inYear 11 c 2,419	N/A ohort in Swansea N/A		Nick Williams
PAM010 ↑ (STS005b)	GREEN			RED	The number of inspec highways and relevan high or acceptable sta	t land which found a ndard of cleanliness		
The percentage of highways and relevant land inspected of a high or acceptable standard of cleanliness	92.59%	92%	94.21%	u	650 The total number of in on highways and relevented 702	651 spections undertaken /ant land. 691	Data provided is above defined PI target	Chris Howell

PI & desired direction	Result	Target	Performance	Comparison to	N – Nur D – Dend		Comments	Head of
of Travel	2017/18	2017/18	2016/17	2016/17	2017/18	2016/17	(Explanation and Actions)	Service
PAM011 ↑ (STS006)	GREEN			GREEN	The number of reporte incidents cleared with	n 5 working days	The number of fly tipping incidences cannot be compared with that of last year as breaches of the household waste collection scheme, such as	
The percentage of reported fly tipping incidents cleared within 5 working days	98.64%	92%	90.93%	7	1,526 The total number of fly recorded by the autho	3,418 tipping incidents rity during the year. 3,759	additional black bags put out, or bags out on the wrong day, are no longer counted as fly tipping. That is fundamentally different to someone taking	Chris Howell
PAM012 ↑	GREEN			NEW PI	Number of households homelessness succes becoming homeless		Overall there has been a decrease of 3.8% in the annual result. We continue to receive high numbers	
Percentage of households successfully prevented from becoming homeless	68.75%	67%	-		792 Number of households homelessness 1,152	threatened with	of homeless presentations and will maintain robust case monitoring systems to ensure we take all reasonable steps to prevent homelessness for 2018/19.	Mark Wade
Pa M013 ↑	GREEN			RED	Number of empty prive brought back into use through direct action be	during the year y the local authority		
Percentage of empty private properties brought back into use	3.78%	3.31%	16.14%	Ä	97 Number of private sec had been vacant for m 1 April 2,566	tor properties that		Mark Wade
PAM014 ↑	GREEN			NEW PI	Number of additional a result of bringing em into use where a propunoccupied for a periomore.	pty properties back erty has been d of 6 months or		Mark Wade
Number of new homes created as a result of bringing empty properties back into use	16	10	-		16 D	N/A		Mark Wade
PAM015 ↓ (PSR002)	GREEN			GREEN	The total number of ca deliver all DFGs certif financial year	ed during the	Performance has improved significantly over 2017/18. We continue to report performance strictly	
The average number of calendar days taken to deliver a Disabled Facilities Grant.	240	275	283	7	84,411 The number of DFGs financial year 352	90,705 delivered during the 321	to WG guidelines that include all stages of the DFG process including waiting time for Occupational Therapy (OT) assessment.	Mark Wade

PI & desired direction	Result	Target	Performance	Comparison to	N – Nun D – Deno		Comments	Head of
of Travel	2017/18	2017/18	2016/17	2016/17	2017/18	2016/17	(Explanation and Actions)	Service
PAM016 ↑ (LCL001b) The number of visits to public				GREEN	Number of physical an Swansea Libraries 1,317,597 Population (1,000)	1,198,741	There has been a counting methodology change to the collection of virtual visits to bring us in line with other Welsh Authorities, which resulted in a Q4 total of 194,618. The average of the other 3 quarters was	Tracey McNulty
libraries during the year per 1,000 population	5,390	4,958	4,946	₹	244.46	242.38	20,454. This will be taken into account when setting this year's targets. Admin note 02.07.18 - population changed from 244,513 following ONS revision.	
PAM017 ↑ (LCS002b)	GREEN			GREEN	The number of visits to and leisure centres du the visitor will be partio activity	ing the year where sipating in physical		
The number of visits to local authority sport and leisure centres during the year where the visitor will be participating in physical activity, per 1,000 population	8,556	8,275	8,505	71	2,091,711 Population (1,000) 244.46			Tracey McNulty
Pam018 ↑ © Persentage of all planning applications determined in time (Indicator 07)	GREEN 98.0%	90%	-		Number of all planning determined within requ 1881 Number of all planning determined 1,920	ired time periods		Phil Holmes
PAM019 ↑ Percentage of planning appeals dismissed (Indicator 10)	RED 61.6%	67%	-	NEW PI	Number of planning ap 53 Number of planning ap 86	N/A	Of the 33 applications allowed at appeal, 7 of these were overturned at committee.by members against officer recommendation. Excluding these overturns, our target would have been achieved	Phil Holmes

PI & desired direction	Result	Target	Performance	Comparison to	N – Nur D – Dend		Comments	Head of
of Travel	2017/18	2017/18	2016/17	2016/17	2017/18	2016/17	(Explanation and Actions)	Service
PAM020 ↓					Kilometres of A roads	in poor condition		
(THS012 subset)	GREEN			NEW PI	6.13	N/A		0, 15
Percentage of A roads in	3.2%	3.2%	_		Kilometres of A roads			Stuart Davies
poor condition	0.270	0.270			192.33	N/A		
PAM021 ↓					Kilometres of B roads	in poor condition	Condition indicators for Swansea are positive in comparison to the rest of Wales. However road	
(THS012 subset)	GREEN			NEW PI			conditions are deteriorating and this will continue without a sustained period of significant increased	
Percentage of B roads in	4 =0/	5 OO/			8.31 Kilometres of B roads		investment. It is important to keep a close track of	Stuart Davies
poor condition	4.5%	5.0%	-		184.19	•	road condition as the highway asset is by far the most expensive asset owned and managed by the	
PAM022 ↓					Kilometres of C roads	in poor condition	Council.	
(THS012 subset)	GREEN			NEW PI	44.04	A1/A		
Pe ரு entage of C roads in	6.7%	6.8%			14.91 Kilometres of C roads	N/A surveyed		Stuart Davies
poor condition	0.7%	0.070	-		221.05	N/A		
PAM023 ↑					The number of food ea			
(PPN009)	GREEN			GREEN	complaint" during the	year as at 31 March.		
The percentage of food establishments which are					2,098 The total number of fo	2,113 od establishments as		Mark Wade
'broadly compliant' with food hygiene standards	94.63%	94%	94.46%	7	at 31 March 2,217	2,237		
PAM024 ↑	GREEN			NEW PI	Number of adults satis	sfied with their care		
Percentage of adults					321	N/A		Alex Williams
satisfied with their care and	79.65%	70%	-		Number of responden 403	ts N/A		Alex Williams
support (Measure 13: adult)								
PAM025 ↓	DEB			DED	Number of people kep waiting for social care		Performance has improved in Quarter 4, with DToC	
(Measure 19)	RED			RED	127	126	figures decreasing month on month until March. However, the number of delayed transfers of care	
The rate of delayed transfers of care for social care		_	5 0.4		Total population aged	75+	which peaked in August of last year has made it	Alex Williams
reasons per 1,000 population aged 75 or over	5.86	4	5.81	Z Z	21,672	21,672	difficult to meet the projected target for the beginning of the year.	

PI & desired direction	Result	Target	Performance	Comparison to	N – Nur D – Deno		Comments	Head of
of Travel	2017/18	2017/18	2016/17	2016/17	2017/18	2016/17	(Explanation and Actions)	Service
PAM026 ↑	GREEN			NEW PI	Number of carers that			
Percentage of carers that feel supported (Measure 15)	66.09%	60%	-		76 Number of responden 115	N/A s N/A		Alex Williams
PAM027 ↑	RED			NEW PI	Number of children sa and support	tisfied with their care	The framework for collecting this information is being revised in 2018/19 as it has been	
Percentage of children satisfied with their care and support (Measure 13: children)	76.19%	93%	-		112 Number of responden 147	N/A	acknowledged that it has a number of significant flaws. Only 9 of the children were not happy with the care and support they recieved, but this measure does not take into account those who answered 'sometimes', 'don't know' or did not provide an answer.	Julie Thomas
PAM028 ↑ (Measure 24) Percentage of child assessments completed in time	RED 72.38%	90%	82.39%	RED	Number of assessmer completed during the completed within 42 w point of referral. 941 Number of assessmer completed during the 1,300	rear that were orking days from the 1,123 ats for children rear	Changes from the SSWB(W) Act have added to the pressures faced by the service. In addition to this we have undertaken a number of service developments over the last 12 months including the Supported Care Planning re-design. The development of a performance hub as part of the redesign will improve performance in this area going forward.	Julie Thomas
PAM029 ↓ Percentage of children in care who had to move 3 or more times (Measure 33)	RED 9.77%	7%	-	NEW PI	The number of Looker had three or more september during the financial yet 51 The total number of Lotat 31 March 522	arate placements ar. N/A ooked After Children	Moves are slightly increased by the number of unplanned placements and the increase in the LAC population. Placement moves are closely monitored operationally and we try to limit as much movement as possible unless it is beneficial to the continued safety and well-being of the child.	Julie Thomas
PAM030 ↑ (WMT009b) The percentage of municipal waste collected by local authorities and prepared for reuse and/or recycled, including source segregated biowastes that are composted or treated biologically in another way	GREEN 64.01%	60%	63.70%	GREEN	The tonnage of local a waste prepared for recollected as source seand composted or treanother way by the local and tonnage of munic by the local authority 111,104	use, recycled and/or gregated biowastes ted biologically in al authority 73,482	As agreed due to time constraints in compiling and getting validation of the data required the figures quoted are one quarter behind. Therefore the figures provided are for Q4 2016/17 and Q1-Q3 2017/18 To enable a full year of figures. Admin note - Revised 2016/17 data via WG	Chris Howell

PI & desired direction	Result	Target	Performance	Comparison to	N – Nur D – Dend		Comments	Head of
of Travel	2017/18	2017/18	2016/17	2016/17	2017/18	2016/17	(Explanation and Actions)	Service
PAM031 ↓ (WMT004b)	GREEN				The tonnage of local a waste sent to landfill b	by the local authority	As agreed due to time constraints in compiling and getting validation of the data required the figures	
The percentage of municipal					35,072 The tonnage of munic	37,111	quoted are one quarter behind. Therefore the figures provided are for Q4 2016/17 and Q1-Q3	Chris Howell
waste collected by local authorities sent to landfill	31.57%	38%	32.17%	7	by the local authority 111,104	115,363	2017/18 To enable a full year of figures	

Agenda Item 6

Service Improvement and Finance Scrutiny Performance Panel

Work Plan 2018/2019

All Meetings will take place in Committee Room 5 10am – 12pm (Unless stated otherwise)

Meeting 1 Tuesday June 5th	 1. Election of Convener 2. Role of Panel and Terms of Reference Cllr Chris Holley 3. Work Plan 2018-2019 Cllr Chris Holley
Meeting 2 Commissioning Review Tuesday June 19 th 11am – 1pm	 Cultural Programme – Final Bidder Options Martin Nicholls – Director Place Tracey McNulty – Head of Cultural Services Robert Francis-Davies – Cabinet Member Culture, Tourism and Major Projects
Meeting 3 Tuesday July 10 th Committee Room 3 Civic Centre	 Welsh Language Standards Annual Report 2017/18 Julie Nicholas Humphreys - Customer Services Manager Cllr Clive Lloyd – Cabinet Member for Business Transformation and Performance Charges Item Chris Williams – Head of Commercial Services Cllr Clive Lloyd – Cabinet Member for Business Transformation and Performance
Meeting 4 Tuesday August 14th	1. End of Year 2017/18 Performance Monitoring Report
Meeting 5 Tuesday September 11th	Recycling and Landfill - Annual Performance Monitoring

	Ben Smith – Head of Financial Services and Service Centre
	3. Revenue and Capital Outturn and Financing 2017/18
	Ben Smith – Head of Financial Services and Service Centre
Meeting 6	1. Q1 2018/19 Performance Monitoring Report
Tuesday October 9th	Richard Rowlands – Corporate Performance Manager
	2. Corporate Complaints Annual Report 2017/18
	Julie Nicholas Humphreys - Customer Services Manager
	Cllr Clive Lloyd – Cabinet Member for Business Transformation and Performance
	3. Equality Review Report 2017/18
	Richard Rowlands – Corporate Performance
	Manager
Meeting 7	1. Q2 Budget Monitoring
Tuesday November 13th	Ben Smith – Head of Financial Services and Service Centre
	2. Annual Review of Performance 2017/18
	Richard Rowlands – Corporate Performance
	Manager
	 Cllr Clive Lloyd – Cabinet Member for Business Transformation and Performance
	3. Reserve Update
	Ben Smith – Head of Financial Services and Service Centre
	4. Mid-Year Budget Statement 2018/19
	Ben Smith – Head of Financial Services and
	Service Centre
Meeting 8 Tuesday December 11th	1. Annual Review of Well-being Objectives and Corporate Plan 2018/22
	Richard Rowlands – Corporate Performance
	Manager
	Cllr Rob Stewart – Cabinet Member for
	Economy and Strategy
	2. Welsh Public Library Standards Annual Report

	 Xaren Gibbins - Principal Librarian for Information & Learning Cllr June Burtonshaw – Cabinet Member for Better Communities – Place Planning Annual Performance Report Ryan Thomas - Development Conservation and Design Manager Cllr David Hopkins – Cabinet Member for Delivery
Meeting 9 Tuesday January 15th	 1. Q2 Performance Monitoring Report Richard Rowlands – Corporate Performance Manager 2. Budget Proposals Ben Smith – Head of Financial Services and Service Centre Cllr Rob Stewart – Cabinet Member for Economy and Strategy
Meeting 10 Tuesday February 12th Chamber Meeting Room Civic (Room 2.1.19)	1. Q3 Budget Monitoring • Ben Smith – Head of Financial Services and Service Centre
Meeting 11 Tuesday March 12th	Review of Community Groups – Friends of Parks/Community Centres Tracey McNulty – Head of Cultural Services Cllr June Burtonshaw – Cabinet Member for Better Communities - Place
Meeting 12 Tuesday April 9 th	Q3 Performance Monitoring Report Richard Rowlands – Corporate Performance Manager

To be scheduled;

- Budget Meeting (To review and feedback from all Panels)
- Commissioning Reviews 2016/17 Evaluation Item
- Additional Commissioning Reviews (TBA)
- Welsh Housing Quality Standards (TBA)
- Local Government Performance Bulletin 2017/18